

Professional Services Overview

Global professional services industry participants include providers of consulting services, on-shore and off-shore outsourced solutions, data and information services, human capital management and workforce solutions, and risk and compliance services. Key public industry players in each sub-sector are categorized as follows:

		·	
Sub-sector	Mean Public Trading Multiples ⁽¹⁾	Description of Business Platform	Key Select IndustryLeadership
Business Process Outsourcing	TEV / LTM Rev: 1.72x TEV / LTM EBITDA: 10.8x	On-shore and off-shore outsourced third-party solutions	 Cognizant Computershare Concentrix ExlService Firstsource Solutions Genpact TELUS TTEC WNS WNS
Data & Information Services: Financial & Media	TEV / LTM Rev: 6.74x TEV / LTM EBITDA: 23.5x	Companies offering research, insights, and analytics related to financial market data	 FactSet Research • Forrester Systems Research • S&P Global Fidelity National • Gartner Information • Ipsos Services • Moody's
Diversified Data & Information Services	TEV / LTM Rev: 6.92x TEV / LTM EBITDA: 23.8x	Providers of data, analytics, and business information services	 Clarivate Equifax Experian Informa RELX Verisk Analytics Wolters Kluwer Reuters
Governance, Risk, and Compliance Services	TEV / LTM Rev: 5.49x TEV / LTM EBITDA: 17.7x	Providers of compliance and risk management solutions	 Broadridge Financial Solutions Fiserv
HR Staffing & Professional Services	TEV/LTM Rev: 0.96x TEV/LTM EBITDA: 11.0x	Workforce solutions	 Adecco Group AMN Healthcare Struggles PageGroup Services Kelly Services Randstad ASGN Kforce Resources Capita plc Korn Ferry Connection CBIZ ManpowerGroup Robert Half Hays Marsh & TrueBlue
Human Resource Outsourcing	TEV/LTM Rev: 3.53x TEV/LTM EBITDA: 14.9x	Outsourced human capital management service offerings	 Aon Automatic Data Processing Barrett Business TriNet Group Willis Towers Insperity Paychex
IT Consulting	TEV/LTM Rev: 2.37x TEV/LTM EBITDA: 15.4x	Providers of information technology solutions	 Accenture Atos DXC Technology Tata Consultancy Capgemini CGI ICF International Wipro
Specialty Consulting	TEV/LTM Rev: 1.93x TEV/LTM EBITDA: 16.2x	Advisory, consulting, and analytic service offerings	 Booz Allen Hamilton CACI International The Hackett Group Huron Consulting Perficient

Source: Market statistics sourced from Capital IQ and based on 12/31/2023 (1) Valuation Multiples represent Enterprise Value to LTM Revenue and LTM EBITDA at 12/31/2023

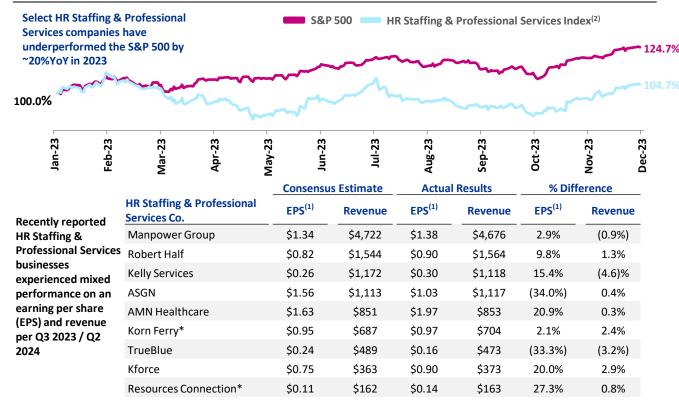


Sector Spotlight: HR Staffing & Professional Services

Recent M&A Commentary

Company	Earnings Date	M&A Sentiment	Management M&A Commentary
Resources Connection	January 3	Active	 Management continues to pursue M&A to accelerate long-term growth Key focus areas include expanding consulting service offerings, primarily in digital and technology transformation
Korn Ferry	December 6	Active	Management anticipates pursuing acquisitions over the near-term
Kelly Services	November 9	Active	 Will deploy capital toward high-margin, high-growth M&A opportunities Continues to focus on pursuing acquisitions in Science, Engineering, and Technology ("SET") and Education segments
AMN Healthcare	November 2	Active	 AMN's strong balance sheet and cash flows enable the company to pursue acquisitions to drive shareholder value
Kforce	October 30	Pause	 Management continues to focus on organic growth opportunities to strengthen the business and increase shareholders return
ASGN	October 25	Active	 Backed by strong free cash flow and ample dry powder, ASGN plans to undertake strategic acquisitions as M&A markets strengthen
Robert Half	October 24	Pause	Management remains focused on organic growth opportunities
TrueBlue	October 24	Opportunistic	 Focused on executing organic growth opportunities in staffing and RPO sectors; however remains opportunistic regarding RPO tuck-in opportunities
Manpower Group	October 19	Pause	 Management is focused pursuing organic growth initiatives that increase geographic diversification

HR Staffing & Professional Services: Indexed Stock Performance



Source: Market statistics sourced from Capital IQ and based on 12/31/2023. All figures in USD and in millions, where applicable, converted at rates as of 12/31/2023

^{*:} Resources Connection and Korn Ferry reported Q2 2024 Earnings



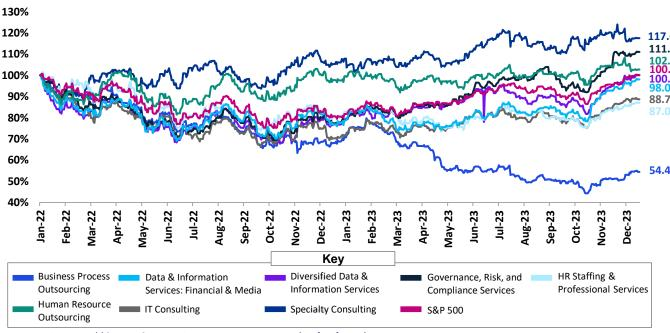
⁽¹⁾ Normalized EPS that excludes the effects of exceptional items to standardize the metric across the peer group (2) Select HR Staffing & Professional Services companies include those defined in the table above

Professional Services Public Markets Update

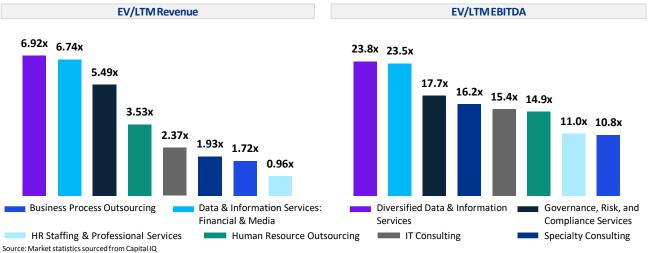
LTM Professional Services sub-sectors performance has varied relative to the S&P 500 (0.1% as of Dec-23)

Sub-sectors	12/31/23)	Multiples
Business Process Outsourcing	(45.6%)	10.8x
Data & Information Services: Financial & Media	(2.0%)	23.5x
Diversified Data & Information Services	0.0%	23.8x
Governance, Risk, and Compliance Services	11.0%	17.7x
HR Staffing & Professional Services	(13.0%)	11.0x
Human Resource Outsourcing	2.7%	14.9x
IT Consulting	(11.3%)	15.4x
Specialty Consulting	17.6%	16.2x
S&P 500	0.1%	_

2022 to 2023 Indexed Stock Performance



Financial Metrics(1) for Professional Services Peer Groups (12/31/2023)



(1) Financial metrics represent the average of constituents reporting in respective category

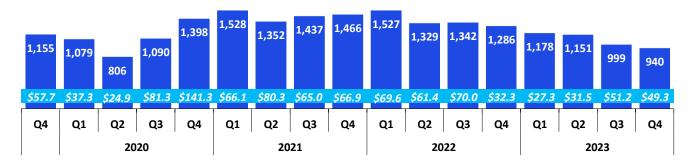


Professional Services M&A Market Commentary

- Announced year-over-year, Q4-23 global M&A transaction value increased to \$49.3 billion, up from \$32.3 billion, relative to Q4-22. Over the same period, announced transaction volume fell 26.9%
- Announced Quarter-over-quarter, the global Q4-23 transaction volume decreased 5.9% compared to Q3-23. Over the same period, announced transaction value decreased from \$51.2 billion to \$49.3 billion Q3-23

Professional Services Announced Deal Volume and Value(1)

Deal Volume (# of transactions); Deal Value (\$ in bn)



Recent Notable U.S. Professional Services Deals

January 2024

The Re-Sourcing Group / MidOcean Partners

MidOcean Partners, a New York, NY based private equity firm has acquired The Re-Sourcing Group, for an undisclosed sum. The Re-Sourcing Group provides staffing, consulting, and HR solutions.

December 2023

The Network Pro / IT Solutions Consulting; Nautic Partners

IT Solutions Consulting, a provider of managed services and backed by Nautic Partners, has acquired The Network Pro, a managed IT and security provider serving clients in the legal and manufacturing industries. Transactions terms were undisclosed.

November 2023

Mainspring Consulting Group / Epiq Systems; OMERS Private Equity

Epiq Systems, a legal technology and services company backed by OMERS Private Equity, has acquired Mainspring Consulting. Mainspring provides digital transformation services for contract lifecycle management and contracts migration needs. Transactions terms were undisclosed.

October 2023

Ventana Research / Information Services Group

Information Services Group, a global technology research and advisory firm, has acquired Ventana Research, a provider of technology industry market research and advisory services.

Guidehouse / Bain Capital

Bain Capital, a private investment firm acquired Guidehouse for \$5.3 billion. Guidehouse is a business consulting firm that services public sector and commercial markets.

TEC, The Employment Company / HireQuest

HireQuest, a staffing franchisor of executive search and commercial staffing services, has acquired TEC, The Employment Company for \$10 million. TEC operates as a staffing services provider focused on light industrial, clerical, technical, and professional sectors.

November 2023

Focus Staff Services / Havencrest Capital Management

Havencrest Capital Management, a healthcare focused private equity firm, has acquired Focus Staff Services for an undisclosed value. Focus Staff Services is a temporary staffing agency providing both nurses and allied health professionals to healthcare facilities.

August 2023

December 2023

December 2023

Casetext / Thomson Reuters Corporation

Thomson Reuters Corporation, a provider of business, technology, and information services, has acquired Casetext for \$650 million. Casetext provides outsourced tech and machine learning enabled solutions for legal professionals.

(1) Market statistics sourced from Capital IQ, Merger Market, Pitchbook, Wall Street research, press releases. Notes: M&A analysis based on deals announced during respective periods. Deal value represents aggregate deal value for disclosed transactions for time periods noted above



Select Public Professional Services Companies

Public Markets Key Trading Statistics (12/31/2023)

		Share Price nange	LTM Fi	nancials	Valuation Multiples Enterprise Value To:	
Sub-sectors	1/1/21 - 12/31/23	1/1/22 - 12/31/23	Gross Margin	EBITDA Margin	LTM Revenue	LTM EBITDA
Business Process Outsourcing	(24.2%)	(45.6%)	29.4%	15.2%	1.72x	10.8x
Data & Information Services: Financial & Media	40.7%	(2.0%)	60.2%	26.2%	6.74x	23.5x
Diversified Data & Information Services	32.7%	0.0%	55.1%	28.6%	6.92x	23.8x
Governance, Risk, and Compliance Services	25.9%	11.0%	61.5%	24.4%	5.49x	17.7x
HR Staffing & Professional Services	21.5%	(13.0%)	27.3%	7.9%	0.96x	11.0x
Human Resource Outsourcing	34.1%	2.7%	39.1%	21.7%	3.53x	14.9x
IT Consulting	20.2%	(11.3%)	28.6%	14.4%	2.37x	15.4x
Specialty Consulting	51.8%	17.6%	32.3%	12.8%	1.93x	16.2x
Professional Services Sector Mean	26.1%	(5.8%)	38.7%	17.3%	3.25x	15.7x

Public Markets Detail (12/31/2023)

			Mark	et Data		LTI	VI Financia	als	1		Multiples Value To:	
Company	Country	Share Price	% 52-Wk High	Market Cap ⁽¹⁾	Enterprise Value ⁽²⁾	Revenue	Gross Margin	EBITDA Margin	LTM Revenue	LTM EBITDA	CY 2023 Revenue	
Business Process Outsourcing												
Cognizant Technology Solutions Corporation	US	\$75.53	98.3%	\$37,872	\$36,949	\$19,434	34.8%	17.7%	1.90x	10.8x	1.91x	11.3x
NTT DATA Group Corporation	JP	\$14.18	91.4%	\$19,882	\$39,781	\$28,101	26.9%	14.3%	1.42x	9.9x	1.33x	9.8x
Computershare Limited	AU	\$16.63	91.5%	\$9,946	\$11,850	\$3,201	24.5%	30.3%	3.70x	12.2x	3.61x	9.0x
SYNNEX Corporation	US	\$107.61	96.5%	\$9,642	\$12,470	\$57,555	6.9%	3.0%	0.22x	7.3x	0.22x	7.2x
Teleperformance SE	FR	\$145.96	47.9%	\$9,250	\$12,174	\$8,918	32.3%	16.8%	1.37x	8.1x	1.29x	6.0x
Concentrix Corporation	US	\$98.21	64.7%	\$6,541	\$8,857	\$7,115	36.2%	13.7%	1.24x	9.1x	1.25x	7.6x
Genpact Limited	BM	\$34.71	71.4%	\$6,297	\$7,293	\$4,433	35.1%	16.2%	1.65x	10.1x	1.64x	8.9x
ExlService Holdings, Inc.	US	\$30.85	85.8%	\$5,088	\$5,087	\$1,591	37.3%	17.5%	3.20x	18.2x	3.13x	14.6x
WNS (Holdings) Limited	IN	\$63.20	66.6%	\$3,003	\$3,108	\$1,301	36.4%	17.2%	2.39x	13.9x	2.47x	11.7x
TELUS International (Cda) Inc.	CA	\$8.58	35.0%	\$2,352	\$4,009	\$2,646	20.8%	16.1%	1.52x	9.4x	1.48x	6.9x
Firstsource Solutions Limited	IN	\$2.22	95.9%	\$1,526	\$1,681	\$738	36.6%	12.6%	2.28x	18.0x	2.26x	14.7x
TTEC Holdings, Inc.	US	\$21.67	40.0%	\$1,028	\$1,997	\$2,495	24.5%	11.1%	0.80x	7.2x	0.82x	7.3x
IBEX Limited	US	\$19.01	60.6%	\$341	\$354	\$520	29.4%	11.6%	0.68x	5.9x	0.69x	5.0x
Mean							29.4%	15.2%	1.72x	10.8x	1.70x	9.2x
Median							32.3%	16.1%	1.52x	9.9x	1.48x	8.9x
Data & Information Services: Financial & Medi	a											
S&P Global Inc.	US	\$440.52	99.3%	\$139,557	\$153,630	\$12,282	66.4%	44.3%	12.51x	28.2x	12.34x	26.3x
Moody's Corporation	US	\$390.56	98.4%	\$71,475	\$77,102	\$5,726	70.7%	42.8%	13.47x	31.5x	13.01x	29.4x
Fidelity National Information Services, Inc.	US	\$60.07	75.7%	\$35,590	\$53,787	\$14,645	40.0%	25.3%	3.67x	14.5x	5.47x	13.6x
Gartner, Inc.	US	\$451.11	96.1%	\$35,163	\$36,995	\$5,826	68.3%	22.8%	6.35x	27.8x	6.26x	25.4x
FactSet Research Systems Inc.	US	\$477.05	99.7%	\$18,122	\$19,451	\$2,123	53.0%	36.7%	9.16x	25.0x	9.17x	24.2x
Morningstar, Inc.	US	\$286.24	99.0%	\$12,222	\$13,099	\$1,975	57.8%	16.2%	6.63x	40.9x	6.47x	30.8x
Ipsos SA	FR	\$62.73	90.9%	\$2,740	\$3,017	\$2,588	67.1%	12.2%	1.17x	9.5x	1.12x	7.0x
Forrester Research, Inc.	US	\$26.81	68.6%	\$516	\$494	\$500	58.2%	9.5%	0.99x	10.4x	1.03x	8.1x
Mean							60.2%	26.2%	6.74x	23.5x	6.86x	20.6x
Median							62.3%	24.0%	6.49x	26.4x	6.37x	24.8x

Source: Market statistics sourced from Capital IQ

All figures in USD and in millions (except share price data), where applicable, converted at rates as of 12/31/2023

(1) Market Capitalization based on closing share prices as of 12/31/2023

⁽²⁾ Enterprise Value (EV) equals Market Capitalization plus Debt, Preferred Equity, and Minority Interest, minus Cash and Cash Equivalents



Select Public Professional Services Companies (cont.)

Public Markets Detail (12/31/2023)

			Mark	et Data		LTI	LTM Financials		1		Multiples Value To:	
Company	Country	Share Price	% 52-Wk High	Market Cap ⁽¹⁾	Enterprise Value ⁽²⁾	Revenue	Gross Margin	EBITDA Margin	LTM Revenue	LTM EBITDA	CY 2023 Revenue	
Diversified Data & Information Services												
RELX PLC	GB	\$39.61	97.0%	\$74,534	\$83,036	\$11,543	64.3%	31.4%	7.19x	22.9x	7.09x	18.6x
Thomson Reuters Corporation	CA	\$146.70	99.1%	\$66,818	\$68,814	\$6,744	39.8%	29.9%	10.20x	34.1x	10.10x	25.8x
Experian plc	IE	\$40.79	98.8%	\$37,230	\$41,539	\$6,796	39.1%	28.1%	6.11x	21.7x	6.09x	17.5x
Verisk Analytics, Inc.	US	\$238.86	95.8%	\$34,631	\$37,319	\$2,635	67.5%	32.5%	14.16x	43.5x	13.95x	26.1x
Wolters Kluwer N.V.	NL	\$142.26	95.4%	\$34,221	\$36,956	\$6,090	71.0%	29.1%	6.07x	20.8x	5.98x	18.6x
Equifax Inc.	US	\$247.29	97.9%	\$30,470	\$36,250	\$5,137	55.4%	29.3%	7.06x	24.1x	6.90x	21.4x
Informa plc	GB	\$9.95	97.8%	\$13,580	\$15,644	\$3,545	33.3%	25.9%	4.41x	17.0x	3.88x	13.3x
Clarivate Plc	GB	\$9.26	77.2%	\$6,148	\$12,092	\$2,620	65.2%	37.2%	4.61x	12.4x	4.60x	10.9x
Teradata Corporation	US	\$43.51	75.4%	\$4,255	\$4,557	\$1,828	60.3%	14.1%	2.49x	17.7x	2.48x	10.3x
Mean .	03	Ş43.31	73.470	Ş 4 ,233	,,,,,,,,,,,,,,,,,,,,,,,,,,,,,,,,,,,,	71,020	55.1%	28.6%	6.92x	23.8x	6.79x	18.1x
Median							60.3%	29.3%	6.11x	21.7x	6.09x	18.6x
							00.070	25.075	01221		Oloski Oloski	20.0%
Governance, Risk, and Compliance Services												
Oracle Corporation	US	\$105.43	82.7%	\$289,819	\$370,430	\$51,628	71.9%	39.3%	7.17x	18.2x	7.16x	14.6x
SAP SE	DE	\$154.17	93.5%	\$179,485	\$178,072	\$34,032	71.3%	19.1%	5.23x	27.4x	5.18x	16.0x
International Business Machines Corporation	US	\$163.55	98.3%	\$149,341	\$196,963	\$61,860	55.4%	22.3%	3.18x	14.3x	3.19x	13.1x
Fiserv, Inc.	US	\$132.84	97.3%	\$79,729	\$102,614	\$18,807	58.5%	40.9%	5.46x	13.3x	5.67x	12.6x
Workday, Inc.	US	\$276.06	98.7%	\$72,604	\$69,000	\$6,983	74.7%	4.5%	9.88x	NM	9.51x	34.4x
Broadridge Financial Solutions, Inc.	US	\$205.75	99.3%	\$24,206	\$27,885	\$6,209	29.8%	23.1%	4.49x	19.5x	4.41x	18.7x
NetApp, Inc.	US	\$88.16	96.1%	\$18,164	\$18,200	\$6,101	68.5%	21.7%	2.98x	13.7x	2.95x	9.9x
Mean							61.5%	24.4%	5.49x	17.7x	5.44x	17.0x
Median							68.5%	22.3%	5.23x	16.3x	5.18x	14.6x
LID Staffing Q Dueforsional Commisse												
HR Staffing & Professional Services Marsh & McLennan Companies, Inc.	US	\$189.47	93.4%	\$93,422	\$106,296	\$22,204	43.3%	26.7%	4.79x	17.9x	4.69x	17.2x
Randstad N.V.	NL	\$62.69	90.4%	\$11,304	\$12,426	\$27,784	20.8%	4.1%	0.45x	11.0x	0.43x	8.3x
Robert Half Inc.	US	\$87.92	97.9%	\$9,156	\$8,642	\$6,647	40.8%	9.4%	1.30x	13.8x	1.35x	14.1x
Adecco Group AG	СН	\$49.01	97.7%	\$8,191	\$12,007	\$25,466	20.9%	3.7%	0.47x	12.8x	0.45x	11.0x
ASGN Incorporated	US	\$96.17	98.3%	\$4,539	\$5,495	\$4,527	29.1%	10.4%	1.21x	11.6x	1.24x	10.7x
ManpowerGroup Inc.	US	\$79.47	86.0%	\$3,879	\$4,689	\$19,093	17.9%	3.1%	0.25x	8.0x	0.25x	8.7x
Korn Ferry	US	\$59.35	98.6%	\$3,118	\$3,016	\$2,815	21.7%	11.5%	1.07x	9.3x	1.08x	7.7x
CBIZ, Inc.	US	\$62.59	99.2%	\$3,106	\$3,716	\$1,559	14.3%	12.9%	2.38x	18.5x	2.36x	16.9x
AMN Healthcare Services, Inc.	US	\$74.88	65.8%	\$2,830	\$3,740	\$4,096	33.3%	14.2%	0.91x	6.4x	0.99x	6.5x
,	GB	\$1.39	83.4%	\$2,204	\$2,273	\$9,637	5.6%	2.9%	0.91x 0.24x	8.2x	0.24x	7.2x
PageGroup plc						. ,						
	GB	\$6.20	96.9%	\$1,962	\$1,970	\$2,601	52.0%	7.5%	0.76x	10.0x	0.80x	8.4x
Kforce Inc.	US	\$67.56	94.9%	\$1,278	\$1,316	\$1,588	28.2%	6.1%	0.83x	13.7x	0.86x	11.5x
Kelly Services, Inc.	US	\$21.62	97.8%	\$763	\$710	\$4,837	20.1%	2.0%	0.15x	7.5x	0.15x	6.4x
Heidrick & Struggles International, Inc.	US	\$29.53	84.0%	\$594	\$337	\$1,009	24.9%	9.6%	0.33x	3.5x	0.33x	2.7x
TrueBlue, Inc.	US	\$15.34	73.6%	\$478	\$495	\$1,972	26.7%	1.5%	0.25x	16.5x	0.26x	18.7x
Resources Connection, Inc.	US	\$14.17	75.6%	\$477	\$382	\$705	39.4%	7.4%	0.54x	7.3x	0.54x	6.0x
Capita plc	GB	\$0.28	49.0%	\$472	\$1,235	\$3,780	25.9%	0.6%	0.33x	NM	0.35x	4.5x
Mean							27.3%	7.9%	0.96x	11.0x	0.96x	9.8x
Median							25.9%	7.4%	0.54x	10.5x	0.54x	8.4x

Source: Market statistics sourced from Capital IQ

All figures in USD and in millions (except share price data), where applicable, converted at rates as of 12/31/2023

⁽²⁾ Enterprise Value (EV) equals Market Capitalization plus Debt, Preferred Equity, and Minority Interest, minus Cash and Cash Equivalents



⁽¹⁾ Market Capitalization based on closing share prices as of 12/31/2023

Select Public Professional Services Companies (cont.)

Public Markets Detail (12/31/2023)

			Mark	et Data		LTM Financials		als	Valuation Multiples Enterprise Value To:			
Company	Country	Share Price	% 52-Wk High	Market Cap ⁽¹⁾	Enterprise Value ⁽²⁾	Revenue	Gross Margin	EBITDA Margin	LTM Revenue	LTM EBITDA	CY 2023 Revenue	
Human Resource Outsourcing												
Automatic Data Processing, Inc.	US	\$232.97	90.7%	\$95,822	\$98,132	\$18,309	47.5%	28.4%	5.36x	18.8x	5.29x	19.1x
Aon plc	IE	\$291.02	83.8%	\$58,267	\$69,586	\$13,131	46.6%	30.7%	5.30x	17.3x	5.21x	16.0x
Paychex, Inc.	US	\$119.11	91.8%	\$42,858	\$42,326	\$5,155	71.5%	44.3%	8.21x	18.5x	8.20x	18.5x
Willis Towers Watson Public Limited Company	GB	\$241.20	93.2%	\$24,906	\$29,644	\$9,291	47.4%	27.6%	3.19x	11.5x	3.14x	12.3>
TriNet Group, Inc.	US	\$118.93	96.2%	\$6,007	\$6,755	\$4,903	22.1%	10.8%	1.38x	12.7x	4.89x	10.3
Insperity, Inc.	US	\$117.22	89.4%	\$4,370	\$4,099	\$6,395	16.5%	4.3%	0.64x	14.8x	0.63x	11.7>
Barrett Business Services, Inc.	US	\$115.80	97.0%	\$766	\$657	\$1,065	22.3%	5.8%	0.62x	10.7x	0.61x	10.0>
Mean							39.1%	21.7%	3.53x	14.9x	3.99x	14.0x
Median							46.6%	27.6%	3.19x	14.8x	4.89x	12.3x
IT Consulting												
IT Consulting Accenture plc	IE	\$350.91	98.7%	\$220,018	\$216,761	\$64,588	32.5%	17.5%	3.36x	19.2x	3.36x	18.5
Tata Consultancy Services Limited	IN	\$45.57	96.5%	\$164,884	\$159,298	\$28,691	43.0%	25.7%	5.55x	21.6x	5.55x	21.2
Infosys Limited	IN	\$18.54	95.3%	\$76,717	\$74,996	\$18,552	29.7%	22.9%	4.04x	17.6x	4.08x	17.1
HCL Technologies Limited	IN	\$17.61	97.1%	\$47,695	\$45,686	\$13,075	36.2%	20.6%	3.49x	16.9x	3.53x	16.1
Capgemini SE	FR	\$208.63	96.0%	\$35,664	\$40,898	\$24,818	26.5%	13.5%	1.65x	12.2x	1.64x	11.5
Wipro Limited	IN	\$5.67	98.8%	\$29,563	\$40,838	\$10,901	29.8%	18.2%	2.54x	13.9x	2.54x	13.6
CGI Inc.	CA	\$107.49	97.3%	\$24,981	\$26,622	\$10,568	30.6%	17.5%	2.52x	14.4x	2.44x	12.3
Tech Mahindra Limited	IN	\$15.29	95.5%	\$13,484	\$13,117	\$6,334	30.6%	10.2%	2.07x	20.4x	2.44x 2.08x	19.2
DXC Technology Company	US	\$22.87	75.6%	\$4,429	\$8,666	\$14,039	22.4%	3.4%	0.62x	18.0x	0.63x	4.1x
ICF International, Inc.	US	\$134.09	92.2%	\$2,523	\$3,263	\$1,960	35.7%	9.6%	1.66x	17.3x	1.66x	15.4
Atos SE	FR	\$7.79	44.7%	\$865	\$4,605	\$12,365	4.4%	6.9%	0.37x	5.4x	0.38x	3.9x
Conduent Incorporated	US	\$3.65	73.8%	\$793	\$2,016	\$3,755	22.0%	7.2%	0.54x	7.4x	0.54x	5.8x
Mean	03	33.03	73.676	\$133	\$2,010	33,733	28.6%	14.4%	2.37x	15.4x	2.37x	13.2
Median							30.2%	15.5%	2.29x	17.1x	2.26x	14.5
Specialty Consulting	110	ć427.04	07.40/	¢4.6.677	640.763	¢40.024	22.00/	C C0/	1.07	20.7.	4.02	40.4
Booz Allen Hamilton Holding Corporation	US	\$127.91	97.4%	\$16,677	\$19,763	\$10,031	22.8%	6.6%	1.97x	29.7x	1.92x	18.1
CACI International Inc	US	\$323.86	90.1%	\$7,215	\$9,209	\$7,131	33.0%	10.0%	1.29x	12.9x	1.29x	12.6
FTI Consulting, Inc.	US	\$199.15	85.8%	\$6,936	\$7,270	\$3,339	32.1%	11.8%	2.18x	18.4x	2.14x	18.9
Perficient, Inc.	US	\$65.82	67.9%	\$2,289	\$2,630	\$918	37.5%	18.5%	2.86x	15.5x	2.89x	13.7
Huron Consulting Group Inc.	US	\$102.80	90.7%	\$1,776	\$2,167	\$1,337	30.8%	11.6%	1.62x	14.0x	1.59x	12.9
CRA International, Inc.	US	\$98.85	77.2%	\$692	\$808	\$607	29.7%	10.9%	1.33x	12.2x	1.32x	12.6
The Hackett Group, Inc.	US	\$22.77	91.7%	\$620	\$656	\$289	40.4%	20.4%	2.27x	11.2x	2.22x	10.2
Mean							32.3%	12.8%	1.93x	16.2x	1.91x	14.1
Median							32.1%	11.6%	1.97x	14.0x	1.92x	12.9)
Total Mean							38.7%	17.3%	3.25x	15.7x	3.28x	13.6
Total Median							34.9%	15.2%	2.22x	13.9x	2.24x	12.6

Source: Market statistics sourced from Capital IQ

All figures in USD and in millions (except share price data), where applicable, converted at rates as of 12/31/2023

⁽²⁾ Enterprise Value (EV) equals Market Capitalization plus Debt, Preferred Equity, and Minority Interest, minus Cash and Cash Equivalents



⁽¹⁾ Market Capitalization based on closing share prices as of 12/31/2023

U.S. Professional Services Transaction History

Closed Date	Target	Buyer	Enterprise Value (\$mm)	EV / LTM Revenue	EV / LTM EBITDA
Ann.	Financial Crime Compliance (FCC) division of Exiger	Capgemini	NA	NA	NA
Ann.	Alteryx	Clearlake Capital Group; Insight Venture Management	\$4,526	4.92x	NM
Ann.	Emerging talent and reskill training business of John Wiley & Sons	Inspirit Vulcan Bidco	\$62	NA	NA
Ann.	Recruiter.com Group	GoLogiq	\$88	NA	NA
Jan-24	The Re-Sourcing Group	MidOcean Partners	NA	NA	NA
Jan-24	Enspira	HUDDL3 group	NA	NA	NA
Dec-23	LiveVox Holdings	NICE	\$427	2.98x	NM
Dec-23	Guidehouse	Bain Capital	\$5,300	NA	NA
Dec-23	Golden Hive	Job Mobz	NA	NA	NA
Dec-23	The Network Pro	IT Solutions Consulting / Nautic Partners	NA	NA	NA
Dec-23	Insigniam	Elixirr International	\$19	NA	NA
Dec-23	TEC, The Employment Company	HireQuest	\$10	0.29x	NA
Dec-23	SADA Systems	Insight Enterprises	\$800	3.19x	NA
Nov-23	Mainspring Consulting Group	Epiq Systems / OMERS Private Equity	NA	NA	NA
Nov-23	New Relic	Francisco Partners Management; TPG Capital	\$6,597	6.93x	NM
Nov-23	The Shelby Group	Accenture	NA	NA	NA
Nov-23	Focus Staff Services	Havencrest Capital Management	NA	NA	NA
Nov-23	ProcureAbility	Jabil	\$60	NA	NA
Oct-23	Ventana Research	Information Services Group	\$1	NA	NA
Oct-23	Manta Software	International Business Machines	NA	NA	NA
Oct-23	Resource Management	Vensure HR	NA	NA	NA
Oct-23	City Record Services	Magna Legal Services / Odyssey Investment Partners	NA	NA	NA
Oct-23	Keane Technologies	SingleWave	NA	NA	NA
Oct-23	Empay Systems	Workwell Technologies	NA	NA	NA
Oct-23	Left Field Labs	Stagwell	\$64	NA	NA
Sep-23	Cardinal Services	Surestaff / Owner Resource Group	NA	NA	NA
Sep-23	ClearCompany	Gemspring Capital	NA	NA	NA
Sep-23	Sales and use tax recovery services and audit defense business line of Avalara	Ryan / Ares Management Corporation	NA	NA	NA

Source: Capital IQ, Merger Market, Pitchbook, Wall Street research, Press releases



U.S. Professional Services Transaction History (cont.)

Closed Date	Target	Buyer	Enterprise Value (\$mm)	EV / LTM Revenue	EV / LTM EBITDA
Sep-23	Corporate Technologies	Tonka Bay Equity Partners	NA	NA	NA
Sep-23	Advanced Network Products	Coretelligent / Norwest Equity Partners	NA	NA	NA
Sep-23	Legerity Group	JW Michaels & Co.	NA	NA	NA
Sep-23	Black Knight	Intercontinental Exchange	\$14,874	9.58x	18.2x
Aug-23	Zamp HR	Engage PEO / Kohlberg & Company; Lightyear Capital	NA	NA	NA
Aug-23	Chemical Intelligence	ResourceWise	NA	NA	NA
Aug-23	OnCore Consulting	Gcom Software / Sagewind Capital	\$175	NA	NA
Aug-23	Tower Legal Solutions	Surge Private Equity	NA	NA	NA
Aug-23	Tidal Basin Holdings	Michael Baker Holdings / DC Capital Partners	NA	NA	NA
Aug-23	Casetext	Thomson Reuters Corporation	\$650	NA	NA
Aug-23	Aceyus	Five9	\$76	NA	NA
Aug-23	Apptio	International Business Machines	\$4,600	NA	NA
Aug-23	Search Group Collective	Hirewell	NA	NA	NA
Aug-23	Alta Benefits Agency	HighStreet Partners	NA	NA	NA
Aug-23	Honu HR	Automatic Data Processing	NA	NA	NA
Aug-23	Integrated Data Services	Arlington Management Employees	NA	NA	NA
Aug-23	Strata Consulting	BlueAlly Technology Solutions / Source Capital	NA	NA	NA
Aug-23	Engage PEO	Kohlberg & Company	NA	NA	NA
Jul-23	Resolute Innovation	Research Solutions	\$5	3.54x	NA
Jul-23	Riveron Consulting	Kohlberg & Company	NA	NA	NA
Jul-23	Crawford Financial Consulting	B. Riley Financial	NA	NA	NA
Jul-23	Integrity HR	Marsh & McLennan Companies	NA	NA	NA
Jun-23	Thruue	TiER1 Performance Solutions	NA	NA	NA
Jun-23	PaperWise	Dura Software / Peterson Partners	NA	NA	NA
Jun-23	Sparq Holdings	Harvest Partners	NA	NA	NA
Jun-23	S&W Payroll Services	Growthcurve Capital	NA	NA	NA
Jun-23	Enquizit	CDW Corporation	NA	NA	NA
May-23	Momentive Global	Symphony Technology Group	\$1,561	3.25x	NM

Source: Capital IQ, Merger Market, Pitchbook, Wall Street research, Press releases



U.S. Professional Services Transaction History (cont.)

Closed Date	Target	Buyer	Enterprise Value (\$mm)	EV / LTM Revenue	EV / LTM EBITDA
May-23	Terra Millennium Corporation	H.I.G. Capital	NA	NA	NA
May-23	Q.E.D.	Seneca Resources / Caymus Equity Partners; Plexus Capital	NA	NA	NA
May-23	GODEEDS	Knox Capital Management	NA	NA	NA
May-23	Sumo Logic	Francisco Partners Management	\$1,397	4.65x	NM
May-23	Hooker & Holcombe	USI Insurance Services	NA	NA	NA
Apr-23	Community Staffing Agency	Adapt Staffing Group	NA	NA	NA
Apr-23	Substantially all of the assets of Arroyo Consulting	BGSF	\$17	NA	NA
Apr-23	Greenpoint Group	Ankura Consulting Group / Madison Dearborn Partners; HPS Investment Partners	NA	NA	NA
Apr-23	RETC	Ryan / Ares Management Corporation	NA	NA	NA
Apr-23	Graydon Head & Ritchey	Bricker & Eckler	NA	NA	NA
Apr-23	UNI Computers	The 20 MSP	NA	NA	NA
Apr-23	CyberSecure	The 20 MSP	NA	NA	NA
Apr-23	The Computing Edge	The 20 MSP	NA	NA	NA
Mar-23	PeopleShare	Proman Staffing Solutions	NA	NA	NA
Mar-23	Personnel Decisions Research Institutes	Pearson	\$187	NA	NA
Mar-23	Fusion Healthcare Staffing	Waud Capital Partners	NA	NA	NA
Mar-23	NAOS Staffing	Elwood Staffing Services	NA	NA	NA
Mar-23	Allinial Global	Xero	NA	NA	NA
Mar-23	TrialGraphix	Magna Legal Services / Odyssey Investment Partners	NA	NA	NA
Mar-23	A-Check America	Sterling Check Corp.	NA	NA	NA
Feb-23	Proco Global	Ankura Consulting Group / Madison Dearborn Partners; HPS Investment Partners	NA	NA	NA
Feb-23	Locus Recruiting	CDW Corporation	NA	NA	NA
Feb-23	Advanced Personnel	Elwood Staffing Services	NA	NA	NA
Feb-23	Tallan	Ernst & Young Global	NA	NA	NA
Feb-23	BreakFree Solutions	ThoughtFocus Technologies / H.I.G. Capital	NA	NA	NA
Feb-23	StepZen	International Business Machines	NA	NA	NA
Feb-23	Dallas Network Services	The 20 MSP	NA	NA	NA
Feb-23	Michael Allen Company	M3	NA	NA	NA

Source: Capital IQ, Merger Market, Pitchbook, Wall Street research, Press releases



U.S. Professional Services Transaction History (cont.)

Closed Date	Target	Buyer	Enterprise Value (\$mm)	EV / LTM Revenue	EV / LTM EBITDA
Feb-23	Bionest Partners	Accenture	NA	NA	NA
Feb-23	Definiti	Lovell Minnick Partners	NA	NA	NA
Feb-23	Bam Boom Cloud	Pax8 / Catalyst Investors; Sageview Capital	NA	NA	NA
Feb-23	Salo	Korn Ferry	NA	NA	NA
Jan-23	Opsahl Dawson & Company Advisors	Alpine Management Services III	NA	NA	NA
Jan-23	Queen Consulting Group	Talent Group	NA	NA	NA
Jan-23	Personify	Wilson Human Capital Group / 3i Group	NA	NA	NA
Jan-23	CMIT Solutions	Hammond, Kennedy, Whitney & Company	NA	NA	NA
Jan-23	HTW	Hammond, Kennedy, Whitney & Company	NA	NA	NA
Jan-23	AccuFund	i3 Verticals	NA	NA	NA
Jan-23	The Arnold Group	KPMG International Cooperative	NA	NA	NA
Jan-23	TruSight Solutions	S&P Global	NA	NA	NA



20+ Years Advising Leading Professional Services Companies*

KPMG

ONESOURCE
Operational
Transfer Pricing,
Documenter, and
Property Tax
Software

wholly owned assets of THOMSON REUTERS have been acquired by

Ryan)

KPMG

Creative Solutions
Software Corp, Inc.
(d.b.a myPay
Solutions)
wholly owned
asset of
THOMSON REUTERS
has been



KPMG



has been acquired by



KPMG



has been acquired by



KPMG



has acquired



KPMG



has acquired



KPMG

has been acquired by



KPMG

→ BeneSys

has been acquired by



KPMG



has been acquired by

CISION

KPMG



has been acquired by



KPMG



has been acquired by



KPMG



has been advised on acquisition strategy and buy side M&A services

KPMG

Hitachi Consulting

has acquired



KPMG

ForwardThink Group Inc.

has been acquired by



KPMG



has divested its share in



KPMG

Hitachi Consulting

has acquired

CELERANT

KPMG

SITEWORX.

has been acquired by



KPMG



has been acquired by





*Represents the global Corporate Finance practice of KPMG International's Network of independent member firms



KPMG Corporate Finance* - Business Services M&A

KPMG Corporate Finance LLC's Business Services Team

Stephen W. Guy **Managing Director** Baltimore, MD C: 443.946.9789

E: sguy@kpmg.com

W. Christopher Weber Director Baltimore, MD C: 443.946.9593

E: wchristopherweber@kpmg.com

David W. Lazarek Vice President Baltimore, MD C: 443.986.2316 E: dlazarek@kpmg.com

Senior Associate Baltimore, MD C: 202.913.2190 E: pknott@KPMG.com

Parker C. Knott

Wider Business Services Sector Expertise

Facilities & Home Services has been acquired by **AVALT AUTHORITY** has been acquired by Adax



Education & Training

Engineering & Construction

Transportation & Logistics

Specialty Distribution

Sale of wholly owned assets of

THOMSON REUTERS to

Ryan)

Sale of wholly owned assets of THOMSON REUTERS

CeriFi

a portfolio company of

LEEDS EQUITY



has been acquired by

CIANBRO



has been acquired by





has divested



PARADIGM

Sale of wholly owned assets of

THOMSON REUTERS to

IIRIS

Sale of wholly owned assets of

THOMSON REUTERS to

LRN

a portfolio company of **LEEDS EQUITY**

SEKISUI **⚠**HEITKAMP

has divested its fully owned subsidiary Heitkamp to





has been acquired by





has been acquired by ARROWHEAD

a portfolio company of





has been acquired by





has been acquired by





has acquired





has been acquired by





has been acquired by



BLAW-KNOX







has been acquired by





a portfolio company of

Riverside. has been acquired by





provided strategic and transaction advisory services to UTI's senior management and Board of Directors



has divested its facilities management business to





has divested its North American Blaw-Knox business to







Global Coverage. Industry Knowledge. Middle-Market Focus

The Corporate Finance practices of KPMG International's network of independent member firms (KPMG) have been ranked collectively as the number one global mid-market advisor based on total deal volume for the past 20 years, according to Refinitiv. KPMG Corporate Finance provides a broad range of investment banking and advisory services to its domestic and international clients. Our professionals have the experience and depth of knowledge to advise clients on global mergers and acquisitions, sales and divestitures, buyouts, financings, debt restructurings, equity recapitalizations, infrastructure project finance, capital advisory, portfolio solutions, fairness opinions, and other advisory needs.

*Represents the global Corporate Finance practice of KPMG International's Network of independent member firms





Some or all of the services described herein may not be permissible for KPMG audit clients and their affiliates or related entities.



The information contained in this newsletter is of a general nature and is not intended to address the circumstances of any particular individual or entity including their investment objectives or financial needs. In preparing this newsletter, we have relied upon and assumed, without independent verification, the accuracy and completeness of all information available from public sources. Although we endeavor to provide accurate and timely information, there can be no guarantee that such information is accurate as of the date it is received or that it will continue to be accurate in the future. No one should act or rely on the information in this newsletter without appropriate professional advice after a thorough examination of the particular situation. The information contained in this newsletter does not constitute a recommendation, offer, or solicitation to buy, sell or hold any security of any issuer. Past performance does not guarantee future results.

The KPMG name and logo are trademarks used under license by the independent member firms of the KPMG global organization.

©2024 KPMG Corporate Finance LLC, a Delaware limited liability company. Member FINRA/SIPC. KPMG Corporate Finance LLC is a subsidiary of KPMG LLP, a Delaware limited liability partnership and a member firm of the KPMG global organization of independent member firms affiliated with KPMG International Limited, a private English company limited by guarantee. KPMG Corporate Finance LLC is not engaged in the practice of public accountancy. All rights reserved. DASD-2022-8251