

Table of Contents

1 Introduction	3
2 Key Themes Focused On By Strategic Acquirers in Q2'23	6
3 Industry Spotlight: Strategic Acquirers in Technology Services	10
Technology Services M&A Update	24
Public Market Observations and Valuation Benchmarking	26
6 KPMG Technology Services Investment Banking Overview	32





Introduction

1	Introduction	3
2	Key Themes Focused On By Strategic Acquirers in Q2'23	6
3	Industry Spotlight: Strategic Acquirers in Technology Services	10
4	Technology Services M&A Update	24
5	Public Market Observations and Valuation Benchmarking	26
6	KPMG Technology Services Investment Banking Overview	32

Introduction: Technology Services Sector Update

M&A activity in the Technology Services ecosystem remained robust in Q2'23, with a wide array of key strategic acquirers leading acquisition activity in the sector. Strategic activity has been concentrated around several investment 'themes' ranging from Digital Transformation and Cloud Enablement to Cybersecurity and Managed Services.

Technology Services M&A Update



- M&A volume in the Technology Services sector increased 20% Q-o-Q in Q2'23, driven by a number of key investable themes
- High-quality assets continue to garner interest from strategic and financial acquirers, due to industry tailwinds and a significant amount of capital sitting on the sidelines
- Aggregate deal value has decreased measurably, due to massive contraction among large, transformational transactions



M&A Activity is Driven by Several Key Investable 'Themes'

- A number of key themes are at the heart of M&A activity in the Technology Services landscape
- Key themes include Digital Transformation, Cloud Enablement, Managed Services, Data & Analytics, Cybersecurity, and Government Services



A Vast Array of Strategic Acquirers are Driving M&A in the Sector

- The most active strategic acquirers include Accenture, Cognizant, IBM, NTT Data, DXC, Atos, Capgemini, Wipro, CGI, and Globant
- KPMG is tracking a total of 93 acquirers that are most active in the ecosystem, beginning on page 11



Public Market Valuation Trends

- Valuation multiples (EV / LTM EBITDA) of publicly-traded Technology Services companies appreciated slightly in the quarter
 - Median multiples increased in Q2'23 to 14.9x, up from 14.4x in Q1'23
- The Technology Services index appreciated 4.6% in the quarter, reflective of an overall rebound in the equity markets



Introduction: Technology Services Strategic Dashboard

M&A volume in the Technology Services sector increased 20.0% in Q2'23 relative to Q1'23, to 348 deals. M&A value in the sector decreased 76.9% in Q2'23 relative to Q1'23, reflecting an absence of large transactions in the quarter. Publicly-traded Technology Services share prices appreciated in Q2'23, recording a gain of 4.6%. Public market valuation multiples inflated slightly, increasing 3.8% in Q2'23 vs. Q1'23.



Source: 451 Research, KPMG analysis.

Note (1): Share price performance of publicly-traded comparable companies found on page 31.

Note (2): Represents median EV / LTM EBITDA multiples for publicly-traded Technology Services firms outlined on page 31.

©2023 KPMG Corporate Finance LLC, a Delaware limited liability company. Member FINRA/SIPC. KPMG Corporate Finance LLC is a subsidiary of KPMG LLP, a Delaware limited liability partnership and a member firm of the KPMG global organization of independent member firms affiliated with KPMG International Limited, a private English company limited by guarantee. KPMG Corporate Finance LLC is not engaged in the practice of public accountancy. All rights reserved.



Key Themes Focused On By Strategic Acquirers in Q2'23

1	Introduction	3
2	Key Themes Focused On By Strategic Acquirers in Q2'23	6
3	Industry Spotlight: Strategic Acquirers in Technology Services	10
4	Technology Services M&A Update	24
5	Public Market Observations and Valuation Benchmarking	26
6	KPMG Technology Services Investment Banking Overview	32

Key Themes Focused On By Strategic Acquirers in Q2'23 (1/3)

Technology Services M&A Themes

Digital Transformation:

Acquisitions focused on expanding digital transformation capabilities

Managed Services:

Acquisitions focused on managed / outsourcing third-party services

Cybersecurity:

Acquisitions focused on protecting systems, networks, and programs from digital attacks











Cloud Enablement:

Acquisitions of capabilities in one of the 'Cloud Ecosystems'

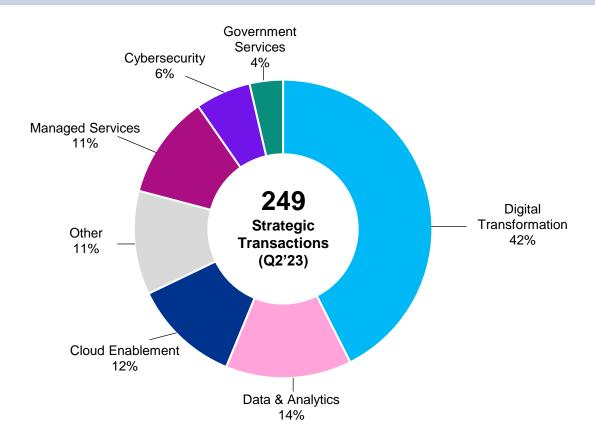
Data & Analytics:

Acquisitions of capabilities specialized in providing data and analytics solutions

Government Services:

Acquisitions focused on end markets in the government / defense sector

Strategic Transactions by Theme (Q2'23)



Source: Capital IQ, MergerMarket, 451 Research, PitchBook.



Key Themes Focused On By Strategic Acquirers in Q2'23 (2/3)

Technology Services M&A Themes – Selected Transactions



Theme 1: Digital Transformation

Apr-23

May-23

Acquirer

Target

Target

Globant >

experience ita

Pentalog 6 Globant >

Deal Rationale

Globant, a digitally native technology services company, has acquired ExperienceIT, a digital transformation consultancy. The acquisition strengthens Globant's ability to accelerate digital and cognitive transformation for its clients.

Deal Rationale

Acquirer

Globant, a digitally native technology services company, has acquired Pentalog, a digital transformation company. The acquisition will support Globant's growth plans in France, the Netherlands, and DACH Region.



Theme 2: Cloud Enablement

Jun-23

Target

accenture

Acquirer

NEXTIRA





Target

Jun-23



Deal Rationale

Accenture has acquired Nextira, an AWS Premier Partner that uses AWS to deliver cloud-native innovation and predictive analytics for their clients. These services and solutions will bolster Accenture Cloud First's set of engineering capabilities and help clients take advantage of a full continuum of cloud capabilities and tools.

Deal Rationale

CDW Corporation, a leading multi-brand technology solutions provider has acquired Enquizit, a provider of AWS cloud services. The acquisition provides additional capabilities to CDW's Public Sector Cloud Services Practice and complements CDW's existing commercialfocused Digital Velocity Practice.



Theme 3: Managed Services

May-23

Acquirer



May-23

Acquirer TSolutions



Target

Deal Rationale

The 20 MSP, a Managed Services provider, has acquired Computer Support Team, a Managed Services provider. The deal strengthens The 20 MSP's position as a national MSP, while adding crucial expertise in cybersecurity and cloud computing.

Deal Rationale

IT Solutions Consulting, a provider of Managed IT, Managed Security, and Application Development services, has acquired Acropolis Technology Group, a Managed Services Provider. The acquisition strengthens IT Solutions' ability to deliver process-driven and customer-centric IT support.

Source: Capital IQ, MergerMarket, 451 Research, PitchBook, company press releases.



Key Themes Focused On By Strategic Acquirers in Q2'23 (3/3)

Technology Services M&A Themes – Selected Transactions



May-23







Target

Acquirer

BLATTNER TEEL

Blattner Tech, a provider of Predictive Transformation services and tools in the Data Analytics, Artificial Intelligence, and Machine Learning industry, has announced its acquisition of Global Footprints. This move is aimed at offering end-to-end solutions to customers, encompassing data acquisition, reporting, and predictive / preemptive analytics.

Acquirer

Bigeye



Jun-23



Target

Deal Rationale

Bigeye, a data observability company, has acquired Data Advantage Group. The integration of Data Advantage Group's data lineage capabilities allow Bigeye to automatically map data lineage across transactional databases, ETL platforms, data lakes, data warehouses, and business intelligence tools.



Theme 5: Cybersecurity

Apr-23









Target

Acquirer



Jun-23



Target

Deal Rationale

CBIZ, a provider of financial, insurance and advisory services, has acquired information security consulting firm, Pivot Point Security. The acquisition increases CBIZ's expertise and scope of cyber and security services that the company can provide to clients.

Deal Rationale

Unified Solutions, a cybersecurity company, has acquired Phalanx Solutions, a cybersecurity solutions provider. The combined entity will provide a broader range of solutions to clients, including GRC solutions, BI & analytics and staff augmentation.



Theme 6: Government Services

Apr-23



Acquirer





May-23



ademy Solutions Group, LLC



Acquirer

ASRC FEDERAL

ASRC Federal, a manufacturer of defense and space technologies, has acquired Broadleaf, a provider of cybersecurity, systems engineering, and professional services. The acquisition expands on ASRC Federal's relationships with the DoD and Federal Civilian customers.

Deal Rationale

DarkStar Intelligence, a provider of defense and space manufacturing services, has acquired Academy Solutions Group, a provider of systems development and cybersecurity services. The acquisition expands Darkstar's existing capabilities in the defense sector.

Source: Capital IQ, MergerMarket, 451 Research, PitchBook, company press releases.





Industry Spotlight: Strategic Acquirers in Technology Services

1	Introduction	3
2	Key Themes Focused On By Strategic Acquirers in Q2'23	6
3	Industry Spotlight: Strategic Acquirers in Technology Services	10
4	Technology Services M&A Update	24
5	Public Market Observations and Valuation Benchmarking	26
6	KPMG Technology Services Investment Banking Overview	32

Industry Spotlight: Strategic Acquirers (1/13)

The 93 companies highlighted below represent key strategic acquirers in the Technology Services ecosystem.











































Columbus









DATASTAX

































































































































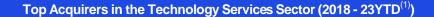




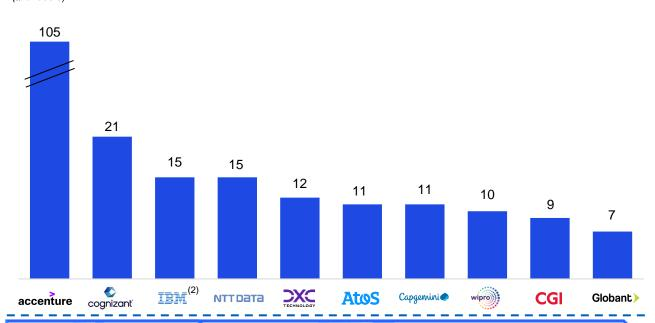
^{*}The above is a representative list only. To discuss the opportunity for your company to be included in future lists, please reach out to one of our bankers noted on page 34.



Industry Spotlight: Strategic Acquirers (2/13)



(# of deals)



accenture

Number of Deals in Last 5 Years (2018-23YTD⁽¹⁾):

of Employees: 732,000

Headquarters: Dublin, Ireland LTM Revenue: \$63.5B

LTM EBITDA: \$10.6B

Selected Recent Deals

Selected Recent Deals

Cor	

Theme

Cloud Digital

Cloud Migration,

Areas of Focus

Company

Theme

Cloud **Enablement &**

Digital

Cybersecurity

Areas of Focus Cloud Native

NEXTIRA (Jun-23)

Enablement & Transformation

DevOps, Managed Engineering, AI / ML

(May-23)

Transformation

Computing, Platform Engineering, Application Modernization

SOLVERA

(Jun-23)

Digital Transformation Project Management, Business Processes, SAP Consulting



(Feb-23)

Cyber Defense, Risk Management, Cyber Threat Intelligence



(Apr-22)

Data & Al

Data-Driven Decision-Making using Big Data, Analytics and Al



IT Consulting & Managed **Services**

Cloud Insight, IT Strategy, Cloud Managed Services

Source: PitchBook, Capital IQ, company press releases, 451 Research, company websites. Note (1): As of 6/30/23.

Note (2): Represents deals in the Technology Services sector.



Industry Spotlight: Strategic Acquirers (3/13)



Number of Deals in Last 5 Years (2018-23YTD⁽¹⁾):

21

of Employees: 351,500

Headquarters: Teaneck, NJ

LTM Revenue: \$19.4B

LTM EBITDA: \$3.5B

Select Recent Deals

Select Recent Deals

Company	Theme	Areas of Focus	Company	Theme	Areas of Focus
UTEGRATION (Dec-22)	Digital Consulting	SAP, ERP & CRM, Managed Services, Cybersecurity, Digital Modernization	Austin Consulting Group (Nov-22)	Digital Transformation	Digital Transformation, Enterprise Cloud, Data Analytics Advisory
Onesource (Nov-22)	Cloud Solutions	Professional Services & Application Management	mobica (Jan-23)	Digital Solutions	IoT Software Engineering Services, Digital Transformation, Intelligent Mobility
integration	Data Intelligence	Automation, MES, Data Infrastructure, Lab Processes, Digital Technologies	linium (Jan-21)	Cloud Transformation & Consulting	Digital Platform Development, Asset Management, Network Automation

IRM

Number of Deals⁽²⁾ in Last 5 Years (2018-23YTD⁽¹⁾):

of Employees: 288.300

Headquarters: Armonk, NY

Hosting, Portal, Security

LTM Revenue: \$60.5B

LTM EBITDA: \$15.3B

Low-Code No-Code

Select Recent Deals

Select Recent Deals

Cybersecurity

ociect Necent Deals			Delect Necelli Deals		
Company	Theme	Areas of Focus	Company	Theme	Areas of Focus
(Jun-23)	Cloud & DevOps	Cloud, DevOps, Cybersecurity, Digital / Cloud Transformation, Network Monitoring	■ DIALEXA (Sep-22)	Digital Product Engineering	Systems / Network Integration, Application Hosting, IT Consulting, IT Support Services
• NEUDESIC	Cloud	Systems Integration, CRM, E-commerce,	Осто 🌘	Digital Transformation	AI, DevSecOps, Cloud, Data Analytics, Cybersecurity,

(Dec-22)

Source: PitchBook, Capital IQ, company press releases, 451 Research, company websites. Note (1): As of 6/30/23.

Note (2): Represents deals in the Technology Services sector.

Solutions



(Feb-22)

Industry Spotlight: Strategic Acquirers (4/13)

NTT Data

Number of Deals in Last 5 Years (2018-23YTD⁽¹⁾):

15

of Employees: 195,106

Headquarters: Tokyo, Japan

LTM Revenue: \$24.7B

LTM EBITDA: \$3.7B

Select Recent Deals

Select Recent Deals

Company	Theme	Areas of Focus	Company	Theme	Areas of Focus	
₩ Umvel	Digital Solutions	UX/UI Design, Architecture, Development, DevOps	BUSINESS & SERVICES & SERVICES & SERVICES & SERVICES & SERVICES & SERVICES & Solutions Company (Apr-22)	Managed Services	Managed Services, IT Infrastructure, Information Security	
++ HASHMAP (Dec-20)	Data & Cloud Solutions	Data, Cloud and IoT Consulting	Natuvion (Aug-23)	Data Solutions	Data Migration, Data Transformation, Data Integration, Data Privacy, Data Security	
XTPHERE (May-21)	IT Solutions & Consulting	Technology Consulting, Application Maintenance, Web Development	Postlight (Jun-22)	Digital Transformation	Stack Engineering, Web Architecture, Product Design, Consulting, Digital Transformation	



Number of Deals in Last 5 Years (2018-23YTD⁽¹⁾):

12

of Employees: 130,000 Headquarters: Ashburn, VA

LTM Revenue: \$14.4B

LTM EBITDA: \$556M

	Select Rece	nt Deals	Select Recent Deals		
Company	Theme	Areas of Focus	Company	Theme	Areas of Focus
VIRTUAL CLARITY (Nov-19)	Digital Transformation & Cloud Enablement	IT Modernization, Cloud Migration, ITaaS, Consulting	Bluleader (Nov-19)	Systems Integration & Consulting	CRM, Marketing Automation, Field Service Management, Commerce
SySC⊕m' (Aug-19)	Digital Solutions	Service Management, Security Consulting, Customer Innovation, Workflow Automation	Luxoft (Jan-19)	Digital Strategy & Cloud Enablement	Cloud Solutions, Data & Analytics, Intelligent Automation, Legacy Modernization

Source: PitchBook, Capital IQ, company press releases, 451 Research, company websites. Note (1): As of 6/30/23.



Industry Spotlight: Strategic Acquirers (5/13)

Atos

Number of Deals in Last 5 Years (2018-23YTD⁽¹⁾):

of Employees: 110,797

Headquarters: Bezons, France LTM Revenue: \$12.4B

LTM EBITDA: \$700M

Select Recent Deals

Select Recent Deals

Company	Theme	Areas of Focus	Company	Theme	Areas of Focus
AppCentrica	Technology and Management Consulting	Cloud Transformation, Enterprise Application Development, AI, Data & Analytics, Integration	PR©CESSICI	Digital Transformation & Cloud Enablement	Data Migration, IT Modernization, Transition to Cloud, Business Consulting
IN FIDEM	Cybersecurity	Cloud Security, Digital Identity, Risk Management, Cyber Breach Response	eagle creek software services	Technology and Management Consulting	Business Intelligence, Application Development Consulting, CRM



Number of Deals in Last 5 Years (2018-23YTD⁽¹⁾):

of Employees: 359,567

Headquarters: Paris, France

Services

LTM Revenue: \$24.1B

Services

LTM EBITDA: \$3.2B

Services

	Select Recent	t Deals	Select Recent Deals		
Company	Theme	Areas of Focus	Company	Theme	Areas of Focus
codigy (Sep-22)	Digital Transformation	Sales Optimization, Cloud Migration, Business Process Automation	knowledge ⁶ expert (Sep-22)	Digital Transformation	Digital Transformation, Digital Marketing, Digital Workplaces
VARIQ	Government Solutions	Software Development, Cybersecurity, Cloud Services	^c empired _j	Cloud Transformation & Digital	Modern Workplace Transformation, ERP, Security, Identity

Source: PitchBook, Capital IQ, company press releases, 451 Research, company websites. Note (1): As of 6/30/23.



(Sep-21)

(Jul-21)

Industry Spotlight: Strategic Acquirers (6/13)



Source: PitchBook, Capital IQ, company press releases, 451 Research, company websites. Note (1): As of 6/30/23.



Industry Spotlight: Strategic Acquirers (7/13)

Company	HQ Location	# of Employees	Representative Technology Services Acquisitions
₹1PATH 1Path	Kennesaw, GA	1,000	Jan-18: Paradigm Computer Consulting - Offers IT services, including managed IT, backup and disaster recovery, VoIP, and network security services
3Cloud 3Cloud	Downers Grove, IL	670	Jan-23: People Global Solutions - Offers cloud consulting services focused on managed services, infrastructure and DevOps, application development, and data and analytics
3PILLAR 3Pillar Global	Fairfax, VA	2,000	Sep-22: Jonah Group - Provides design and implementation services for custom applications Dec-20: Tiempo Development - Provider of outsourced software engineering services including software development, mobile applications, architecture and design, deployment and support, and data analytics
accenture Accenture	New York, NY	538,618	Jun-23: Nextria - Provider of digital transformation services including cloud migration, DevOps, and managed engineering Jun-23: Solvera - Provider of digital transformation services including SAP consulting, project management and business process services
Alithya* Alithya	Montreal, QC	3,700	Feb-22: Vitalyst - Provider of employee software coaching, managed help desk, and other IT services (EV: \$45M) Mar-21: R3D Conseil - Provider of management and IT consultancy services (EV: \$60M, EV/LTM Rev: 1.3x)
ALTEN Alten	France	42,300	May-22: Methods - Provider of cloud engineering, cybersecurity, data migration, managed services, digital strategy and transformation Nov-21: Expert Global - Provider of product engineering and digital transformation solutions
anblicks Anblicks	Addison, TX	500	Aug-20: Knowarth Technologies - Cloud data analytics firm, providing Azure-based data solutions to accelerate digital transformation Sep-18: Cappius - Provider of digital business transformation services
AIS	Reston, VA	751	Apr-22: Xgility - Provider of information technology solutions in enterprise transformation
apps associates Apps Associates	Acton, MA	1,500	Mar-22: Forcivity - Offers service cloud, technology management, and applications solutions Feb-20: Strafford Technology - Provider of enterprise performance management and business intelligence services
Atos Atos	France	111,000	Jan-22: Cloudreach - Provider of cloud computing and consultancy services Dec-21: AppCentrica - Provider of cloud transformation, technology, and management consulting services
BCM One	New York, NY	235	Mar-22: Flowroute - Provider of communication and technology services for cloud platforms Jan-21: LincLogix - Provider of enterprise networking, data center and cloud design, unified communications as a service (UCaaS), and contact center solutions
Bechtle	Germany	13,199	Jul-23: APIXIT - Provider of digital infrastructure services and solutions in the cloud or on-premise May-22: PQR - Provider of information and communication technologies and infrastructure services
brillio Brillio	New York, NY	4,287	May-23: CloudStratex - Provider of cloud infrastructure advisory services to accelerate digital transformation and enable cloud infrastructure Dec-21: CEDRUS - Provider of digital transformation and cloud consulting



Industry Spotlight: Strategic Acquirers (8/13)

Company	HQ Location	# of Employees	Representative Technology Services Acquisitions
By Light By Light Professional IT	McLean, VA	2,000	Aug-22: Veraxx Engineering Corporation - Provider of aircraft simulation training technology services to the United States military Mar-19: Phacil - Provider of technology services in the area of software services, cybersecurity, managed services, cloud services, and artificial intelligence
Capgemini Capgemini	France	308,336	Oct-22: Quantmetry - IT consulting firm specializing in data analytics, data science, and managed data services Sep-22: Knowledge Expert - Provider of digital transformation services
cbts CBTS	Cincinnati, OH	1,767	May-23: Automated Telecom - Provider of VoIP, unified messaging, e-commerce solutions, messaging, and technology solutions
Computer Design & Integration	New York, NY	754	Jan-22: Clearpath Solutions Group - Provider of enterprise cloud computing and data infrastructure solutions Oct-21: SecOps Partners - Offers security consulting services including operations management, governance risk & compliance, and vulnerability management
CDW	Vernon Hills, IL	11,000	Jun-23: Enquizit - Provider of IT consulting services in cloud, DevOps, business transformation, big data analytics, serverless systems, AI, and machine learning, Oct-21: Sirius Computer Solutions - Provider of information technology infrastructure and data center-focused technology integration services (EV: \$2.4B)
CGI CGI Group	Montreal, QC	62,021	May-22: Umanis - Provider of consulting, business intelligence, IT services and infrastructure services Oct-21: Array Information Technology - Provider of enterprise application, software development, systems engineering, and critical mission support services
CISCO Cisco	San Jose, CA	97,653	Jun-23: Accedian Networks - Provider of network performance monitoring and assurance services May-20: ThousandEyes - Network intelligence company designed to provide data visualizations on application delivery and cloud-based services
cognizant Cognizant	College Station, TX	349,740	Dec-22: Utegration - Provider of SAP consulting solutions Dec-21: Devbridge - Technology consulting company that focuses on digital transformation and custom software development
Columbus Columbus	Denmark	2,304	Apr-23: ICY Security - Provider of cybersecurity services catering to the identity and access management sector (EV: \$18M)
CONVERGE TECHNOLOGY SOLUTIONS Converge Technology	Canada	1,400	Sep-22: Newcomp Analytics - Offers managed data analytics and IT advisory May-22: PC Specialists - Offers cloud delivered, digital infrastructure, cybersecurity, collaboration, enterprise network, managed and business continuity services
(omputacenter Computacenter	San Francisco, CA	13,753	Jul-22: Business IT Source - Provider of IT consulting and equipment services Apr-21: ITL logistics - Provider of technology logistics and IT services for enterprise customers and public sector clients
Crayon Crayon Group	Norway	2,602	Jul-21: Rhipe - Provider of cloud computing and licensing services Dec-20: Sensa - Provider of hosting, cloud management, unified communications, and security solutions
Dataprise	Rockville, MD	457	Jun-23: RevelSec - Provider of security-first managed services Jan-22: Global Data Vault - Provider of cloud-based solutions for disaster recovery, backup, and archiving for servers, PCs, and Macs



Industry Spotlight: Strategic Acquirers (9/13)

Company	HQ Location	# of Employees	Representative Technology Services Acquisitions
DATASTA){ DataStax	San Jose, CA	751	Jan-23: Kaskada - Provider of data design and visualization utilizing machine learning Jan-21: Kesque - Provider of enterprise-grade cloud messaging services
Datatec	United Kingdom	7,000	Jun-21: Siticom - Communication enabling company that advises and implements cloud and virtualization solutions
DXC Technology	Ashburn, VA	93,708	Nov-22: MAK Solutions - Provider of IT services including systems integration, software development, application maintenance, and data management Nov-19: Virtual Clarity - Provider of IT-as-a-Service intended to lead enterprise IT transformation
ECI* Eze Castle Integration	Boston, MA	1,560	Nov-20: NorthOut - Provider of technology deployment, system integration, and IT support services Jul-20: Alphaserve Technologies - Provider of IT, cloud, and cybersecurity services to the asset management industry
ensono Ensono	Downers Grove, IL	2,626	Jul-22: AndPlus - Cloud-native consultancy, providing product strategy and design, IoT application development, and machine learning Jan-22: ExperSolve - Provider of application and web modernization, migrations, and refactoring services
<epam></epam>	Briarcliff Manor, NY	60,454	Jan-22: ENGINIETY - Offers commerce cloud technology solutions in designing, building, and maintaining complex commerce platforms Jul-21: CORE - Provider of technology consulting services focused on the management of complex technology transformations
≜ equisoft Equisoft	Montreal, QC	758	Jul-21: Altus - Provider of consulting services and business system solutions
Evergreen Evergreen Services Group	San Francisco, CA	718	Feb-23: Lodestar Technologies - Operates advanced data warehouses to provide advanced analytics, and professional services Dec-22: MicroTech Systems - Offers managed IT solutions including antivirus, cloud, and IT support services
EXL	New York, NY	45,400	Dec-21: Clairvoyant - Enterprise data analytics platform helping organizations build products using big data, analytics, and the cloud
frontline Frontline Managed Services	Atlanta, GA	623	Aug-21: LogicForce Consulting - Provider of IT, eDiscovery, document review, cybersecurity, and digital forensic services to law firms and their corporate clients Oct-21: Hilltop Consultants - Provider of managed IT and professional services
FUJITSU Fujitsu	Japan	55,286	Sep-22: InPhySec Security - Provider of cybersecurity services Jul-22: Enable Professional Services - Provider of IT services and solutions (EV: \$150M)
FULCRUM IT PARTNERS FULCRUM IT	United Kingdom	440	Apr-23: Viadex - Provider of virtual infrastructure and deployment services including IT supply chain solutions Mar-23: AdvizeX Technologies - Provider of IT services, infrastructure, and enterprise applications
General Datatech	Dallas, TX	970	Feb-20: Integrated Archive Systems - Provider of Managed IT and cloud services Apr-18: Certain Assets of cloud and managed services products of Quality Technology Services



Industry Spotlight: Strategic Acquirers (10/13)

Company	HQ Location	# of Employees	Representative Technology Services Acquisitions
Globant Globant	San Francisco, CA	23,200	May-23: Pentalog - Digital transformation company serving the finance, sports, gaming, travel, and entertainment industries Apr-23: ExperienceIT - Digital transformation consulting firm
Guidehouse Guidehouse	Washington, DC	16,500	Sep-21: Dovel Technologies - Provider of system integration and information management services
HCLTech HCL Technologies	San Francisco, CA	215,835	Jan-22: Starschema - Developer of a technology outsourcing services (EV: \$43M, EV/LTM Rev: 3.1x) Sep-20: DWS Group - Provider of end-to-end IT consulting services (EV: \$171M)
Hewlett Packard Enterprise Hewlett Packard Enterprise	Houston, TX	61,705	May-23: AxisSecurity - Provider of cloud security services Feb-21: CloudPhysics - Provider of big data analytics
HITACHI Hitachi	Irvine, CA	749	Sep-22: Flexware Innovation - Provider of IT integration and technology solutions
HURON Huron Consulting Group	Chicago, IL	4,446	Jan-21: Unico Solution - Provider of data strategy and technology consulting services dedicated to finding data-driven management solutions Oct-20: ForcelQ - Provider of multi-cloud technology services using Salesforce
ICF	Reston, VA	9,843	Dec-21: Creative Systems and Consulting - Provider of IT consulting services to federal agencies Jan-20: Incentive Technology Group - Provider of digital and information technology consulting services to government and commercial clients
IBM IBM	Armonk, NY	532,004	Jun-23: Agyla.Cloud - Provider of cloud, DevOps, and cybersecurity solutions Dec-22: Octo Consulting Group - Develops artificial intelligence-based software solutions and digital services to the federal marketplace
Indra Indra Sistemas	Spain	41,916	Sep-21: Consultoría Organizaciónal - Provider of consultation services Jan-21: SmartPaper - Developer and provider of archiving and electronic processing solutions for documents
Infosys Infosys	India	294,733	Sep-22: BASE Life Sciences - Digital technology platform offering consulting, research, cloud, and data analytics Sep-20: GuideVision - An enterprise service management consultancy specialized in offering strategic advisory and ServiceNow implementations (EV: \$35M)
InterVision Systems	Chesterfield, MO	550	Mar-22: Virtuosity Consulting - Offers digital engineering, digital platform, blockchain, and digital intelligence Mar-18: Bluelock - Provider of Disaster Recovery-as-a-Service and cloud hosting solutions for complex environments, and sensitive data to help clients mitigate risk
IT-VOICE Technology Simplified	Birmingham, AL	109	Dec-22: Bytes of Knowledge - Provider of managed services including network security, cloud services, disaster recovery, and managed IT services Nov-22: The Jaekle Group - Provider of managed IT and technology services
Kaseya Kaseya	Ireland	3,024	Apr-23: Vonahi Security - Cybersecurity company that helps automate network penetration testing May-21: TruMethods - Offers managed services for information technology services providers
KEARNEY Kearney	London, UK	9,190	Dec-21: Prokura - Provider of consulting and supply chain solutions Jan-19: Cervello - Provider of business analytics and data management consultancy services



Industry Spotlight: Strategic Acquirers (11/13)

Company	HQ Location	# of Employees	Representative Technology Services Acquisitions
Larsen & Toubro	India	45,615	Mar-23: CYFIRMA - Provider of threat discovery and cyber intelligence solutions using AI and predicative analytics Mar-19: Mindtree - Technology consulting and IT services company
LOFFLER Loffler	Bloomington, MN	500	Jun-20: MinnDak Computer Services - Provider of managed IT services Jun-18: Optimum Communications - Provider of technology solutions and cloud services
> marlabs driving digital capility Marlabs	Piscataway, NJ	2,400	May-23: Monitora Soluções Tecnológicas - Digital solutions company that offers customer experience, infrastructure operations, and data analytics services
MILESTINE Strategic T · Enabling Success Milestone Technologies	Fremont, CA	2,013	Jul-21: Software Management Consultants - Provider of IT staffing services Jan-21: Covestic - Offers security, project management, data center / platform migration, integration, business process management, and IT service management
MNP.	Calgary, AL	6,811	Aug-22: Fidelity Factory - Provider of application and automation consulting services Jul-20: Next Digital - Provider of outsourced and managed IT, IT project management, data protection and cloud services
Mphasis The Next Applied Mphasis	Palo Alto, CA	37,865	Jun-23: eBECS - Developer and designer of a business intelligence suite designed to deliver improved business performance and productivity Nov-20: Datalytyx - Provider of data engineering and IT consultancy services (EV: \$17M, EV/LTM Rev: 2.3x)
NAVISITE Navisite	Andover, MA	1,523	Nov-21: EightCloud - Provider of Salesforce related managed cloud services Nov-20: Dickinson & Associates - Provider of IT consulting services including enterprise solutions, supply chain management, and master data management
Net@Work	New York, NY	524	Mar-23: Innovation ERP - Provider of technology consulting services Aug-19: Southeast Computer Solutions - Provider of consulting services and ERP solutions
New Charter New Charter Technologies	Denver, CO	750	Feb-23: DS Tech - Provider of IT consulting, cloud technology, business phone systems, network security, video surveillance, and disaster recovery services Jan-22: Exbabylon - Provider of website design, application development, IT solutions, and managed IT services
NTT Data	Charlotte, NC	58,827	Oct-22: Aspirent - Provider of management and technology consulting services focused on data and analytics Jun-22: Postlight - Provider of information technology and digital transformation services
NuMSP	Bloomfield, NJ	162	Mar-21: Realize Information Technology - Operates as a managed service company that provides a range of information technology support services Jan-21: K-Tech Solutions - Offers managed service and information technology consulting services
PARK PLACE TECHNOLOGIES Park Place Technologies	Cleveland, OH	2,200	Jun-22: Riverstone Technology - Provider of third-party maintenance and support services for storage, network, and server devices Apr-19: MCSA Group - Provider of IT support services and solutions for multinational organizations
Perficient	Saint Louis, MO	4,038	Oct-22: Ameex - Provider of digital technology solutions (EV: \$36M, EV/LTM Rev: 1.9x) Mar-20: Catalyst Networks - Provider of digital consulting services (EV: \$21M, EV/LTM Rev: 1.6x)



Industry Spotlight: Strategic Acquirers (12/13)

Company	HQ Location	# of Employees	Representative Technology Services Acquisitions
PRESIDIO* Presidio	New York, NY	3,738	Jun-22: ROVE - Operates as a systems integrator and cloud solutions provider Jan-21: Arkphire - Provider of product procurement and IT logistics management services
Prolifics . Prolifics	Orlando, FL	1,283	Jun-22: Tier 2 Consulting - Provider of software development and integration services
Protiviti® Global Business Consulting Protiviti	Menlo Park, CA	10,153	Dec-22: R2Integrated - Provider of digital marketing and technology services Dec-20: Identropy - Provider of identity management integration, advisory and managed services
publicis sapient Publicis.Sapient	Boston, MA	25,431	Feb-23: Tquila ANZ - Provider of cloud computing services Feb-20: Sapient i7 - Provider of an extensive set of services leveraging Salesforce technology to enable digital transformation
Pythian Pythian Services	Canada	500	Mar-21: Manageserve - Provider of hosting and managed services Mar-20: Agosto - Operates as a Google Cloud partner and cloud product development company
Quatrro Business Support Services	Marietta, GA	731	Apr-22: USWired - Provider of IT support, consulting, and cloud services for SMEs, large enterprises, and government entities
QUISITIVE	Toronto, ON	665	Nov-21: Catapult Systems - Provider of information technology consulting services focused on building and sustaining digital transformation and cloud-based solutions (EV: \$52M, EV/LTM Rev: 1.0x) Apr-21: Mazik Global - Provider of CRM and ERP services (EV: \$15M, EV/LTM Rev: 1.4x)
rackspace.	San Francisco, CA	7,911	Jan-22: Just Analytics - Provider of data discovery, performance management and analytics Nov-20: Bright Skies - Provider of cloud services aiming to optimize the IT structure of its client's company (EV: \$10M, EV/LTM Rev: 0.7x)
S A D A Systems	Los Angeles, CA	500	Dec-21: ByteWave Digital - Provider of cloud-native digital systems
scansource ScanSource	Greenville, WI	2,700	Jul-19: intY - Provider of cloud services Aug-18: Canpango - Provider of salesforce expertise and consulting services
SHI International	Somerset, NJ	5,878	Jan-18: Etelligent Solutions - Provider information technology asset management services
Softtek° Softtek	Mexico	15,000	Dec-19: Vector ITC - Developer of disruptive technology including data science & analytics, AI & machine learning, cybersecurity, strategy & consulting, BPO, and IT outsourcing
softwareOne	Switzerland	10,046	May-23: Beniva Consulting Group - Offers IT consulting and managed services to blue-chip enterprise clients Feb-22: Predica - Offers Microsoft Azure cloud migration, application modernization, and managed services



Industry Spotlight: Strategic Acquirers (13/13)

II IUUSU Y C		: งแผเบ	Andrii 212 (19/19)
Company	HQ Location	Employees	Representative Technology Services Acquisitions
SONATA SONATA SOFTWARE Sonata Software	India	5,158	Feb-23: Quant Systems - Provider of information and technology services (EV: \$160M) Jul-21: Encore Software Services - Provider of IT services focused on application management, testing services, mobile and analytics
sopra Ssteria	France	48,707	Nov-22: CS-Group - Provider of decision-making and command solutions, communications, cybersecurity, and digital continuity (EV: \$185M, EV/LTM Rev: 0.7x) Oct-21: EvaBssi - Provider of cybersecurity consulting and technical expertise services (EV: \$80M, EV/LTM Rev: 40.0x)
Synoptek Synoptek	Irvine, CA	1,100	Dec-22: Optistar Technology Consultants - Provider of IT consulting services in managed services, cybersecurity, digital forensics, and software development Dec-21: Rapid Technologies - Provider of consulting, implementation, and support services
▲ SYNTAX Syntax Systems	Canada	2,000	Jun-21: Illumiti - Provider of system integration and management consulting services Apr-21: Linke Information Technology - Provider of Amazon SAP cloud solutions
TATA CONSULTANCY SERVICES TCS	India	592,195	Jan-21: Postbank Systems - Provider of information technology services Nov-20: Pramerica Systems - Provider of technology services including software engineering and ethical hacking, actuarial services and data analytics, business analysis and customer support
Tech Mahindra Tech Mahindra	India	125,490	Mar-22: Thirdware Solutions - Provider of consulting, design, implementation, and support services Apr-21: DigitalOnUS - Provider of IT development and integration services (EV: \$120M, EV/LTM Rev: \$3.9x)
THOUGHTFOCUS Thought Focus	Milwaukee, WI	1,600	Feb-23: BreakFree Solutions - Provider of IT consulting services in digital transformation, such as product development, cloud enablement, and DevOps implementation
THRIVE	Foxborough, MA	1,024	Apr-23: Storagepipe Solutions - Offers Backup-as-a-Service, Disaster Recovery-as-a-Service, cloud infrastructure, cybersecurity, and managed services Nov-22: Custard Technical Services - Provider of IT managed services, consultation, disaster recovery planning, IT security backup solutions, ongoing software and hardware support, and maintenance services
ttec TTEC	Englewood, CO	29,457	Mar-23: Serendebyte - Provider of digital transformation services (EV: \$13M) Aug-20: VoiceFoundry - Provider of cloud-based enterprise contact center solutions (EV: \$46M)
UST Global®	Aliso Viejo, CA	30,000	Feb-22: Accrete Hitech Solutions - Consulting and outsourcing company, offering IT and engineering services Jan-22: ITernals Group of IT Companies - Developer of software on a turnkey basis and provide software consultancy services
Wayside Technology Group	Shrewsbury, NJ	269	Aug-22: Spinnakar - Operator of an IT channel distribution business (EV: \$12M) Nov-20: CDF Group - Developer of cloud solutions (EV: \$17M, EV/LTM Rev: 0.2x)
West Monroe Partners	Chicago, IL	2,410	Sep-21: Verys - Product engineering services firm Oct-19: GoKart Labs - Digital innovation company that uses collaboration and human-centered design to help companies build digital experiences
wipro)	India	258,574	Apr-22: Rizing - Provider of SAP functional and technical consulting services (EV: \$540M, EV/LTM Rev: 2.8x) Mar-21: Capco Group - Provider of global business and technology consultancy services (EV: \$1.5B, EV/LTM Rev: 8.3x)
Zayo Croup	Boulder, CO	3,781	Jun-22: Education Networks of America - Provider of managed network connectivity, communications and cybersecurity services Jan-22: QOS Networking - Provider of edge-to-cloud managed network services that include SD-WAN and network management solutions





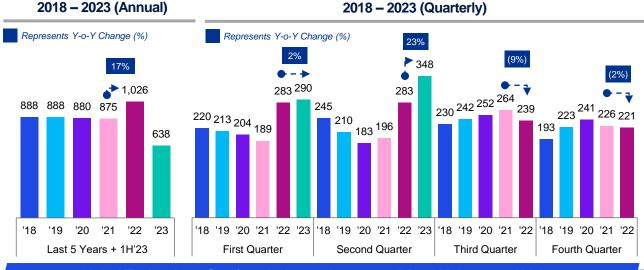
Technology Services M&A Update

1	Introduction	3
2	Key Themes Focused On By Strategic Acquirers in Q2'23	6
3	Industry Spotlight: Strategic Acquirers in Technology Services	10
4	Technology Services M&A Update	24
5	Public Market Observations and Valuation Benchmarking	26
6	KPMG Technology Services Investment Banking Overview	32

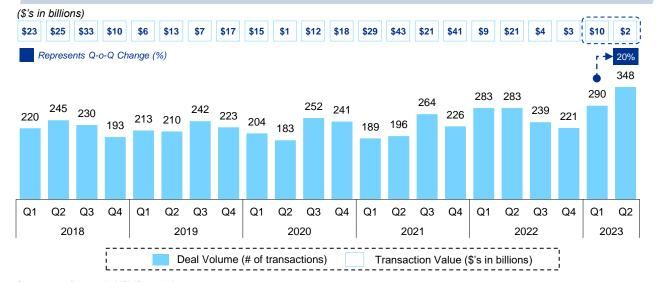
Technology Services M&A Market Commentary

- The M&A market in Technology Services remained robust in the first half of 2023
 - 348 deals announced in Q2'23, representing a 20% Q-o-Q increase
 - Deal value fell significantly as compared to last quarter, to \$2 billion in Q2'23
- New deals coming to market in the sector are garnering significant interest from strategic and financial buyers
 - Dearth of deal flow for 'A+/A' opportunities has resulted in increased competition for coveted assets
- Valuations for 'A-quality' assets have not compressed meaningfully in the M&A markets, despite economic headwinds
 - Strong performers in attractive sectors (Digital Transformation, Cloud Enablement, Managed Services, Data & Analytics, Cybersecurity, and Government Services) continue to garner premium valuations

Global Technology Services Announced Deal Volume (# of Transactions) Comparative Analysis



Global Technology Services Industry Announced Deal Volume and Value



Source: 451 Research, KPMG analysis.





Public Market Observations and Valuation Benchmarking

1	Introduction	3
2	Key Themes Focused On By Strategic Acquirers in Q2'23	6
3	Industry Spotlight: Strategic Acquirers in Technology Services	10
4	Technology Services M&A Update	24
5	Public Market Observations and Valuation Benchmarking	26
6	KPMG Technology Services Investment Banking Overview	32

Publicly-Traded Company Analysis: Summary Observations



The Technology Services composite index appreciated modestly in the first half of 2023

1H'23 performance of +6.5% versus 2022 decline of -28.7%



All sub-sectors of Technology Services traded higher in 1H'23

- The Managed Infrastructure sub-sector was the best performer in 1H'23, with share price performance of +19.3%
- The Offshore Services sub-sector was the worst performer in 1H'23, with share price performance of +1.8%



In-line with the broader market declines, valuations have compressed over the past year

- EV / LTM EBITDA multiples have decreased from 19.5x at the beginning of 2022 to 14.9x as of 06/30/23
- EV / LTM Revenue multiples have decreased from 4.4x at the beginning of 2022 to 2.8x as of 06/30/23



Valuation multiples vary depending on sub-sector

- High-end of EV / LTM EBITDA multiple range is represented by Managed Infrastructure Services at 29.3x
- Low-end of EV / LTM EBITDA multiple range is represented by IT Commercial Services and Consulting Services at 11.8x



Growth and EBITDA margins are the key drivers of valuation multiples

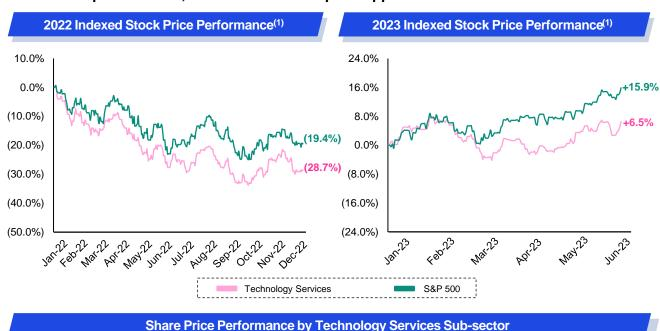
Sector	Revenue Growth % ⁽¹⁾	EBITDA Margin % (1)
Managed Infrastructure	22.2%	45.0%
Offshore Services	7.1%	18.9%
Consulting	6.0%	12.1%
Government Consulting	6.0%	10.8%
IT Commercial Services	5.1%	16.1%
Managed Services	3.9%	18.1%

Note (1): Revenue growth estimate for 2022-2023E; EBITDA margin for 2023E. Source: Capital IQ.



Technology Services Public Market Observations (1/3)

The Technology Services sector staged a mild rebound in 1H'23, with the composite index appreciating 6.5% during the period. The Managed Infrastructure sub-sector was the strongest performer, with share price appreciation of 19.3%; Offshore Services represented the weakest performance, with indexed share price appreciation of 1.8%.



■2022 ■2023YTD 30.0% 19.3% 20.0% 16.0% 15.9% 14.3% 13.7% 7.9% 10.0% 6.5% 4.9% 3.7% 1.8% 0.0% (10.0%)(20.0%)(19.4%)(30.0%)(26.7%)(28.9%)(30.9%)(32.8%)(34.2%)(40.0%)Technology IT Commercial S&P 500 Consulting Government Offshore Managed Managed

Note (1): Market statistics sourced from Capital IQ. Detailed listing of companies that comprise each peer group is located on page 31, "Select Publicly-Traded Technology Services Companies". Indexed Stock Price Performance calculated using market-cap weighted methodology.

Note (2): As of 6/30/23.

Consulting

Services

Services



Infrastructure

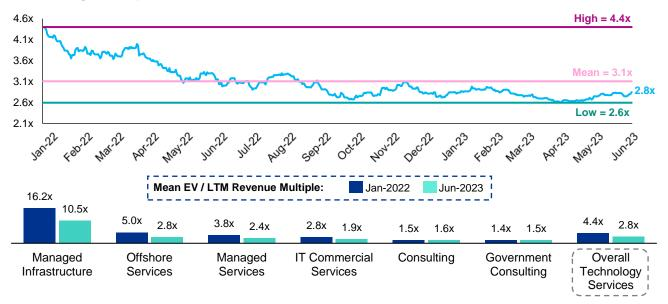
Services

Services

Technology Services Public Market Observations (2/3)

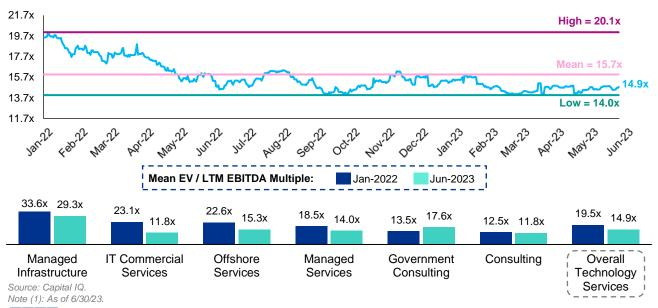
2022 - 2023YTD⁽¹⁾ EV / LTM Revenue Performance

Average EV / LTM Revenue multiples in the Technology Services sector, as of 06/30/2023, declined to 2.8x, 9.7% below the average multiple of 3.1x since 1/1/2022, and 36.4% below the average multiple of 4.4x as of 1/1/2022.



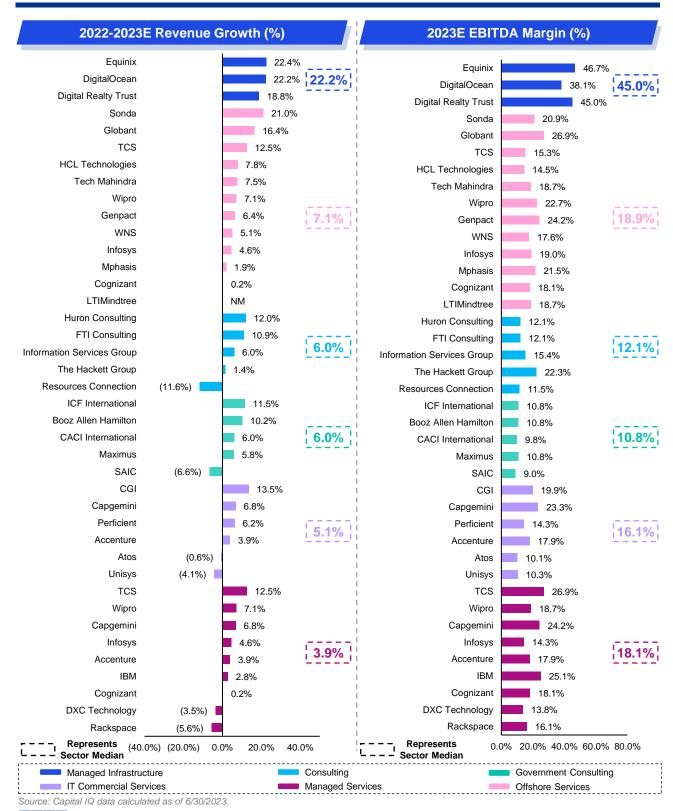
2022 - 2023YTD⁽¹⁾ EV / LTM EBITDA Performance

Average EV / LTM EBITDA multiples for the Technology Services sector, as of 06/30/2023, declined to 14.9x, 5.1% below the average multiple of 15.7x since 1/1/2022, and 23.6% below the average multiple of 19.5x as of 1/1/2022.





Technology Services Public Market Observations (3/3)





Selected Publicly-Traded Technology Services Companies

Company Comp											Valuation Multiples		
Margin M				Market Dat	а		LTM Financials						
Seminate 15	Company	HQ Country	Market Cap (\$mm) (1)(2)				Revenue			EBITDA % (4)			
Company Comp	Managed Infrastructure												
Company Comp	Equinix, Inc.		\$73,317	\$87,687	\$783.94	99.0%		9.2%	45.0%		34.2x	10.7x	23.8x
Second Personal P	Digital Realty Trust, Inc.		\$33,176	\$55,036	\$113.87	82.5%	\$4,844	6.5%	55.7%	46.5%	24.4x	9.9x	20.4x
Page	DigitalOcean Holdings, Inc.	US	\$3,565	\$4,631	\$40.14		\$614						
Section Content													
Mathematic Mat	Managed Infrastructure Median					82.5%		9.2%	55.7%	36.7%	34.2x	9.9x	20.4x
Magnetismed N \$07.30 \$00.07 \$10.07 \$	Offshore Services												
H. Tarkovojas kinelade	Tata Consultancy Services Limited		\$147,236	\$142,721	\$40.24	92.4%	\$27,454	17.6%	42.6%	25.6%	20.3x	4.8x	18.4x
Page	-												
Mode Mode Mode Mode Septem													
Third-note Inc N													
Mathematical Langeard Langea	· ·												
Seminary													
Column C													
NNG Philology Limbed NN	· ·												
Measte Intended Ni													
Schells A. CL. \$423 878 878 8.049 811% \$1,407 19.91% 16.95% 9.45% 51.1 0.04 42.25 13.24 17.05 14	Mphasis Limited												
Contention Con	Sonda S.A.												
Fill Consultang Mine Fill Signal Mine	Offshore Services Mean					86.9%		15.3%	33.2%	17.7%	15.3x	2.7x	13.2x
FTI Community Group Inc. US \$6.333 \$6.714 \$190.00 \$2.976 \$3.112 \$1.0976 \$1.776 \$1.296 \$1.296 \$1.626 \$1.494 \$1.0076 \$1	Offshore Services Median					89.3%		14.9%	34.9%	17.4%	14.7x	2.6x	13.1x
FTI Community Group Inc. US \$6.333 \$6.714 \$190.00 \$2.976 \$3.112 \$1.0976 \$1.776 \$1.296 \$1.296 \$1.626 \$1.494 \$1.0076 \$1	Consulting												
Humo Convention, floop line. US \$15,07 \$1,900 \$84,01 97.1% \$1,901 \$2.2% \$3.0% \$1.905 \$1.13% \$4.0% \$1.0% \$1.20x Resources Convention, flo. US \$280 \$444 \$15,71 \$7.7% \$3.00 \$6.3 \$3.0 \$5.0 \$1.0 \$3.0 \$0.5 \$1.13% \$4.0 \$3.0 \$6.5 \$3.0 \$3.0 \$3.0 \$3.0 \$3.0 \$3.0 \$3.0 \$3.0		US	\$6,333	\$6.714	\$190.20	92.5%	\$3,112	10.6%	31.7%	11.2%	19.3x	2.0x	16.8x
The HackenGroup, Inc. US \$200 \$3510 \$22.35 \$8.44 \$1.276 \$40.276 \$11.076 \$10.57 \$2.22 \$10.64 \$10.64 \$10.66	Huron Consulting Group Inc.												
Information Services Group, Inc. US \$299 \$319 \$5.36 \$6.14 \$222 2.91 40.21 1.19 9.22 1.11 5.02 1.02	Resources Connection, Inc.	US	\$528	\$444	\$15.71	67.8%	\$808	6.3%	40.5%	11.8%	4.6x	0.6x	6.3x
Consulting Mean	The Hackett Group, Inc.	US	\$608	\$651	\$22.35	95.4%	\$284	(1.7%)	40.3%	21.0%	10.9x	2.2x	10.4x
Transpara Services	Information Services Group, Inc.	US	\$259	\$319	\$5.36	69.1%	\$292	2.9%	40.2%	11.9%	9.2x	1.1x	6.9x
Accenture pic IE \$194,651 \$189,937 \$308.58 94.1% \$63,550 6.6% 32.3% 17.0% 17.5% 2.9% 16.4x Capgemin SE FR \$32,572 \$36,682 \$199.47 88.6% \$23,006 21.1% 26.5% 13.5% 11.6% 1.5% 1.2% 12.1% Participating Section (Constituting Median Constituting Median Constituting Median (Constituting Median Constituting Median (Constituting Me	Consulting Mean Consulting Median												
Accenture pic IE \$194,651 \$189,937 \$308.58 94.1% \$63,550 6.6% 32.3% 17.0% 17.5% 2.9% 16.4x Capgemin SE FR \$32,572 \$36,682 \$199.47 88.6% \$23,006 21.1% 26.5% 13.5% 11.6% 1.5% 1.2% 12.1% Participating Section (Constituting Median Constituting Median Constituting Median (Constituting Median Constituting Median (Constituting Me	IT Commercial Services												
Cagemini SE FR \$32,572 \$36,682 \$189.47 88.6% \$23,506 21.1% 26.5% 13.5% 11.6% 1.5x 10.2x CGI Inc. CA \$24,580 \$35.522 \$105.50 88.2% \$10.04 10.3% 30.5% 17.5% 15.0x 2.4x 12.1x 14.1x 14		IE	\$194.651	\$189.937	\$308.58	94.1%	\$63,550	6.6%	32.3%	17.0%	17.5x	2.9x	16.4x
CGI Inc. CA \$24,880 \$26,522 \$105.50 \$82.9 \$10,104 \$10.3% \$30.5% \$17.5% \$15.0X \$2.4X \$12.1X Particleri, Inc. US \$2,030 \$32.325 \$53.33 75.6% \$914 \$12.4% \$38.9% \$20.0% \$17.9% \$3.4X \$14.7X \$40.8S \$1.50 \$1.5													
Accordance of the State of the	CGI Inc.												
Unisys Corporation US \$272 \$449 \$3.98 27.2% \$2.050 2.9% 30.5% 9.4% 2.3% 0.2% 2.3% 17.00 2.3% 17.00 2.3% 17.00 2.3% 17.00 2.3% 18.00	Perficient, Inc.	US	\$2,903	\$3,285	\$83.33	75.6%	\$914	12.4%	38.9%	20.0%	17.9x	3.4x	14.7x
Tommercial Services Mean Tommercial Services Median Tommercial Services Med	Atos SE	FR	\$1,566	\$4,351	\$14.28	83.0%	\$12,120	4.6%	3.1%	5.6%	6.4x	0.4x	3.5x
Commercial Services Median Single	Unisys Corporation	US	\$272	\$449	\$3.98	27.2%	\$2,050	2.9%	30.5%	9.4%	2.3x	0.2x	2.3x
Booz Allen Hamilton Holding Corporation US \$14,618 \$17,265 \$111.60 \$92.96 \$9,259 \$10.7% \$23.2% \$6.6% \$28.4x \$1.7x \$16.2x	IT Commercial Services Mean					77.9%		9.7%	27.0%	13.9%	11.8x	1.8x	9.9x
Second Hamilton Holding Corporation US \$14,618 \$17,265 \$111.60 99.2% \$9,259 10.7% 23.2% 6.6% 28.4x 1.7x 16.2x	IT Commercial Services Median					86.3%		8.5%	30.5%	15.3%	13.3x	1.9x	11.1x
CACI International Inc US \$7,769 \$9,746 \$340.84 99.4% \$6,642 8.4% 34.1% 10.2% 14.3x 1.4x 13.1x Science Applications International Corporation US \$6,038 \$8,112 \$112.48 95.4% \$7,736 3.0% 11.6% 8.9% 11.7x 1.1x 12.1x Maximus, Inc. US \$5,137 \$6,552 \$84.51 97.4% \$4,759 1.7% 20.1% 8.9% 15.6x 1.3x 12.7x US \$5,137 \$6,552 \$84.51 97.4% \$4,759 1.7% 20.1% 8.9% 15.6x 1.3x 12.7x US \$2,337 \$3,151 \$12.43 99.6% \$1,850 16.5% 35.7% 9.5% 17.9x 1.6x 14.7x 14.1x 12.1x 14.1x 14.	Government Consulting												
Science Applications International Corporation US \$6,038 \$8,112 \$112.48 95.4% \$7,736 3.0% 11.6% 8.9% 11.7% 1.1% 12.1X Maximus, Inc. US \$5,137 \$6,552 \$84.51 97.4% \$4,759 1.7% 20.1% 8.9% 15.6% 1.3% 12.7X CF International, Inc. US \$2,337 \$3,151 \$124.39 96.7% \$1,850 16.5% 35.7% 9.5% 17.9% 1.6% 14.7X Obvernment Consulting Mean Government Consulting Median Sovernment Consulting Median Sover	Booz Allen Hamilton Holding Corporation	US	\$14,618	\$17,265	\$111.60	99.2%	\$9,259	10.7%	23.2%	6.6%	28.4x	1.7x	16.2x
Maximus, Inc. US \$5,137 \$6,552 \$84.51 97.4% \$4,759 1.7% 20.1% 8.9% 15.6x 1.3x 12.7x 1.2x 1.2x 1.2x 1.2x 1.2x 1.2x 1.2x 1.2	CACI International Inc	US	\$7,769	\$9,746	\$340.84	99.4%	\$6,642	8.4%	34.1%	10.2%	14.3x	1.4x	13.1x
CF International, Inc. US \$2,337 \$3,151 \$124.39 96.7% \$1,850 16.5% 35.7% 9.5% 17.9x 1.6x 14.7x	Science Applications International Corporation												
Severament Consulting Mean 97.6% 8.1% 24.9% 8.8% 17.6x 1.4x 13.8x	Maximus, Inc.												
Severament Consulting Median 1.4x 13.1x	ICF International, Inc.	US	\$2,337	\$3,151	\$124.39		\$1,850						
Managed Services Accenture plc IE \$194,651 \$189,937 \$308.58 94.1% \$63,550 6.6% 32.3% 17.0% 17.5% 2.9% 16.4% 18.4% International Business Machines Corporation US \$121,506 \$165,856 \$133.81 87.3% \$60,585 3.8% 54.2% 20.9% 13.1% 2.7% 10.8% Infosys Limited IN \$67,340 \$66,079 \$16.27 79.8% \$18,212 11.7% 29.6% 23.1% 15.7% 3.5% 14.6% Cappemini SE FR \$32,572 \$36,682 \$189.47 89.6% \$23,506 21.1% 25.6% 13.5% 11.6% 1.5% 10.2% Cognizant Technology Solutions Corporation US \$33,128 \$32,154 \$65.28 92.1% \$19,414 2.5% 35.9% 18.2% 91.1% 17.7% 97.7% Wilton Limited IN \$25,974 \$23,230 \$4.74 87.5% \$11,019 14.4% 28.7% 17.9% 11.8% 20.0% 10.6% DXC Technology Company US \$5,630 \$9,460 \$26.72 83.5% \$14,430 (11.3%) 22.1% 39.9% 17.0% 0.7% 4.2% Rackspace Technology, Inc. US \$593 \$4,315 \$2.72 \$36.7% \$3,106 1.5% 26.1% 13.9% 10.0% 1.5% 11.4% Managed Services Mean Managed Services Median \$7.5% \$6.6% 29.6% 17.9% 13.1% 2.0% 10.8% \$10.8% \$10.8% \$10.9% \$10.0% 1.5% 11.8% \$10.8% \$10.9% \$10.0% 1.5% \$11.4% \$10.0									00.00/	0.007	45.0		
Accenture pic IE \$194,651 \$189,937 \$308.58 94.1% \$63,550 6.6% 32.3% 17.0% 17.5x 2.9x 16.4x Tata Consultancy Services Limited IN \$147,236 \$142,721 \$40.24 92.4% \$27,454 17.6% 42.6% 25.6% 20.3x 4.8x 18.4x International Business Machines Corporation US \$121,506 \$165,856 \$133.81 87.3% \$60,585 3.8% 54.2% 20.9% 13.1x 2.7x 10.8x Infosys Limited IN \$67,340 \$66,079 \$16.27 79.8% \$18,212 11.7% 29.6% 23.1% 15.7x 3.5x 14.6x Cappemini SE FR \$32,572 \$36,682 \$189.47 89.6% \$23,506 21.1% 26.5% 13.5% 11.6x 1.5x 10.2x Cognizant Technology Solutions Corporation US \$33,128 \$32,154 \$65.28 92.1% \$19,414 2.5% 35.9% 18.2% 91.1x 1.7x 9.7x Willion Company US \$5,630 \$9,460 \$26.72 83.5% \$14,430 (11.3%) 22.1% 3.9% 17.0% 17.0x 0.7x 4.2x Rackspace Technology, Inc. US \$593 \$4,315 \$2.72 36.7% \$31,016 1.5% 26.1% 13.9% 10.0x 1.5x 11.4x Managed Services Mean Services Meal Managed Services Median Services Median Services Median Services Median Services Median Services Median Services Companies Mean Services Median Services Median Services Median Services Companies Mean Services Median Services Median Services Companies Mean Services Companies Mean Services Median Services Companies Mean Services Compani	Government Consulting Median					97.4%		8.4%	23.2%	8.9%	15.6x	1.4x	13.1x
Tata Consultancy Services Limited IN \$147,236 \$142,721 \$40.24 92.4% \$27,454 17.6% 42.6% 25.6% 20.3x 4.8x 18.4x International Business Machines Corporation US \$121,506 \$165,856 \$133.81 87.3% \$60,585 3.8% 54.2% 20.9% 13.1x 2.7x 10.8x Infosys Limited IN \$67,340 \$66,079 \$16.27 79.8% \$18,212 11.7% 29.6% 23.1% 15.7x 3.5x 14.6x Cappemini SE FR \$32,572 \$36,682 \$189.47 89.6% \$23,506 21.1% 26.5% 13.5% 11.6% 1.5x 10.2x Cognizant Technology Solutions Corporation US \$33,128 \$32,154 \$65.28 92.1% \$19,414 2.5% 35.9% 18.2% 91.1% 17.7x 97.7x Wilton Limited IN \$25,974 \$23,230 \$4.74 87.5% \$11,019 14.4% 28.7% 17.9% 11.8x 2.0x 10.6x DXC Technology Company US \$5,630 \$9,460 \$26.72 83.5% \$14,430 (11.3%) 22.1% 39.9% 17.0x 0.7x 4.2x Rackspace Technology, Inc. US \$593 \$4,315 \$2.72 36.7% \$3,106 1.5% 26.1% 13.9% 10.0x 1.5x 11.4x Managed Services Mean \$7.5\%\$ \$6.6% 29.6% 17.9% 13.1x 2.0x 10.8x Selected Public Technology Services Companies Mean \$7.5\%\$ \$11.00 \$32.9% 16.4% 16.1x 2.6x 12.7x	Managed Services												
Informational Business Machines Corporation US \$121,506 \$165,856 \$133.81 87.3% \$60,585 3.8% 54.2% 20.9% 13.1x 2.7x 10.8x 10.8	Accenture plc												
IN \$67,340 \$66,079 \$16.27 79.8% \$18,212 11.7% 29.6% 23.1% 15.7x 3.5x 14.6x Capgemini SE Capgemini SE FR \$32,572 \$36,682 \$189.47 89.6% \$23,506 21.1% 26.5% 13.5% 11.6x 1.5x 10.2x Cognizant Technology Solutions Corporation US \$33,128 \$32,154 \$65.28 92.1% \$19,414 2.5% 35.9% 18.2% 9.1% 11.1% 9.7x Wipro Limited IN \$25,974 \$23,230 \$4.74 87.5% \$11,019 14.4% 28.7% 17.9% 11.8x 2.0x 10.6x DXC Technology Company US \$5.630 \$9.460 \$26.72 83.5% \$14,430 (11.3%) 22.1% 39.9% 17.0% 0.7x 4.2x 11.4x 81.6x 11.6x 11	Tata Consultancy Services Limited												
Cagemini SE FR \$32,572 \$36,682 \$18,947 \$8,6% \$23,506 \$21.1% \$26.5% \$13.5% \$11.6x \$1.5x \$10.2x Cognizant Technology Solutions Corporation US \$33,128 \$32,154 \$65.28 \$21.9% \$19,414 \$2.5% \$35.9% \$18.2% \$9.1x \$1.7x \$9.7x Wilpro Limited IN \$25,974 \$23,230 \$4.74 87.5% \$11,019 \$14.4% \$2.8% \$17.9% \$11.8x \$2.0x \$10.6x DXC Technology Company US \$5,630 \$9,460 \$26.72 \$3.5% \$14.430 \$11.5% 26.1% \$1.0x \$0.7x \$4.2x Rackspace Technology, Inc. US \$593 \$4,315 \$2.72 \$3.7% \$3,106 \$1.5% \$2.6% \$1.0x \$1.5x \$1.4x Managed Services Median \$2.6% \$7.5% \$6.6% \$29.6% \$17.9% \$13.1x \$2.0x \$1.8x Selected Public Technology Services Companies Mean \$7.5% \$5.5% \$11	International Business Machines Corporation												
Cognizant Technology Solutions Corporation US \$33,128 \$32,154 \$65.28 92.1% \$19,414 2.5% 35.9% 18.2% 9.1x 1.7x 9.7x Wipro Limited IN \$25,974 \$23,230 \$4.74 87.5% \$11,019 14.4% 28.7% 17.9% 11.8x 2.0x 10.6x DXC Technology Company US \$5,630 \$9,460 \$26.72 83.5% \$14.430 (11.3%) 22.1% 3.9% 17.0x 0.7x 4.2x Rackspace Technology, Inc. US \$593 \$4,315 \$2.72 36.7% \$3,106 1.5% 26.1% 13.9% 10.0x 1.5x 11.4x Managed Services Mean 82.6% 7.6% 33.1% 17.1% 14.0x 2.4x 11.8x Managed Services Median 87.5% 85.5% 11.0% 33.2% 16.4% 16.1x 2.6x 12.7x	•												
Vigro Limited IN \$25,974 \$23,230 \$4.74 \$7.5% \$11,019 14.4% 28.7% 17.9% 11.8% 2.0% 10.6%													
DXC Technology Company US \$5,630 \$9,460 \$26.72 83.5% \$14,430 (11.3%) 22.1% 3.9% 17.0x 0.7x 4.2x 1.4x 1.4x 1.4x 1.4x 1.4x 1.4x 1.4x 1.4													
Rackspace Technology, Inc. US \$593 \$4,315 \$2.72 36.7% \$3,106 1.5% 26.1% 13.9% 10.0x 1.5x 11.4x Managed Services Mean 82.6% 7.6% 33.1% 17.1% 14.0x 2.4x 11.8x Managed Services Median 87.5% 6.6% 29.6% 17.9% 13.1x 2.0x 10.8x Selected Public Technology Services Companies Mean 85.5% 11.0% 33.2% 16.4% 16.1x 2.6x 12.7x	· ·												
Managed Services Mean 82.6% 7.6% 33.1% 17.1% 14.0x 2.4x 11.8x Managed Services Median 87.5% 6.6% 29.6% 17.9% 13.1x 2.0x 10.8x Selected Public Technology Services Companies Mean 85.5% 11.0% 33.2% 16.4% 16.1x 2.6x 12.7x													
Managed Services Median 87.5% 6.6% 29.6% 17.9% 13.1x 2.0x 10.8x Selected Public Technology Services Companies Mean 85.5% 11.0% 33.2% 16.4% 16.1x 2.6x 12.7x		00	ψυσυ	Ψ+,313	ΨΕ.Ι Ε		ψυ, 100						
Selected Public Technology Services Companies Mean 85.5% 11.0% 33.2% 16.4% 16.1x 2.6x 12.7x	Managed Services Median												
	Selected Public Technology Services Companies Median					90.4%		10.3%	32.3%	16.2%	14.9x	2.0x	12.6x

⁽⁴⁾ EBITDA equals Earnings before Interest Expense, Income Taxes, Depreciation and Amortization.



⁽¹⁾ Market Capitalization based on closing share prices as of June 30, 2023.

(2) Market Capitalization and Share Prices may be based on foreign exchange listed securities and converted to USD.

(3) Enterprise Value (EV) equals Market Capitalization plus Debt, Preferred Equity, and Minority Interest, minus Cash and Cash Equivalents.



KPMG Technology Services Investment Banking Overview

1	Introduction	3
2	Key Themes Focused On By Strategic Acquirers in Q2'23	6
3	Industry Spotlight: Strategic Acquirers in Technology Services	10
4	Technology Services M&A Update	24
5	Public Market Observations and Valuation Benchmarking	26
6	KPMG Technology Services Investment Banking Overview	32

Enterprise-Class Service Delivered to the Middle-Market

The KPMG Technology Services team has advised on over \$15.1 billion of Technology Services M&A and Capital Markets activity over a 15-year period.

Managed Services / Cloud





\$40mm



Sale to

| Charlesbank |

\$150mm



Great Hill

\$225mm

Digital
Transformation &
Interactive
Marketing
Services



Acquisition of



\$320mm



razorfish

\$530mm



Sale to



\$3.7bn

Offshore Services
/ BPO



Secondary ADS
Offering

\$1.6bn



IPO

\$255mm





\$8.3bn



A Leading Global Middle-Market Investment Banking Platform*

	Mid-Market Deals Over Past 20 Y	ears ⁽¹⁾	Mid-Market TMT Deals Over Past 20 Years ⁽¹⁾			
Firm		No. of deals	Firm		No. of deals	
1	KPMG*	9,946	1	Houlihan Lokey	1,850	
2	PricewaterhouseCoopers	9,553	2	KPMG*	1,753	
3	Houlihan Lokey	6,793	3	PricewaterhouseCoopers	1,502	
4	Deloitte	6,515	4	Deloitte	1,232	
5	Ernst & Young LLP	6,193	5	Ernst & Young LLP	1,125	
6	Rothschild & Co	5,804	6	Goldman Sachs & Co	945	
7	Goldman Sachs & Co	4,236	7	Morgan Stanley	858	
8	JP Morgan	4,140	8	Rothschild & Co	847	
9	Lazard	4,120	9	Jefferies LLC	797	
10	Morgan Stanley	3,821	10	JP Morgan	789	

Select KPMG* Technology Services Transactions





Acquired by



KPMG



Acquired by



KPMG

Has divested its North American technical maintenance services business to



крмд







KPMG ↓ InterVision

Has received a majority investment from







Acquired by



KPMG



Has received an investment from

RIORDAN, LEWIS & HADEN

KPMG



Has received an investment from

One Equity Partners

KPMG



Acquired by



A portfolio company of

AEA





Acquired by







Has received an investment from







Acquired by



KPMG



Acquired by

3 capax | global

KPMG



Has Sold



То

TENEX CAPITAL MANAGEMENT

KPMG



Has diversified its Japanese operations to

New Horizon Capital Co,Ltd.

KPMG



Acquired by



KPMG



Has received an investment from



KPING

Has Sold

Getrenics

То

SOUTHERN CROSS GROUP

KPMG CF LLC Technology Services Key Contacts



Ken Allen Managing Director Boston, MA 857-939-1333 kenallen@kpmg.com



Bryan Carton Vice President Boston, MA 857-321-0713 bcarton@kpmg.com



Jared Costello
Associate
Boston, MA
508-269-5295
jaredcostello1@kpmq.com

Note (1): Thomson Reuters SDC; Each set of figures is taken from the league table press releases issued for that year. Middle-market is defined as deals less than US\$500 million. *Represents the global Corporate Finance practice of KPMG International's network of independent member firms.







The information contained in this newsletter is of a general nature and is not intended to address the circumstances of any particular individual or entity including their investment objectives or financial needs. In preparing this newsletter, we have relied upon and assumed, without independent verification, the accuracy and completeness of all information available from public sources. Although we endeavor to provide accurate and timely information, there can be no guarantee that such information is accurate as of the date it is received or that it will continue to be accurate in the future. No one should act or rely on the information in this newsletter without appropriate professional advice after a thorough examination of the particular situation. The information contained in this newsletter does not constitute a recommendation, offer, or solicitation to buy, sell or hold any security of any issuer. Past performance does not guarantee future results

The KPMG name and logo are registered trademarks or trademarks of KPMG International.