

Professional Services Overview

Global professional services industry participants include providers of consulting services, on-shore and off-shore outsourced solutions, data and information services, human capital management and workforce solutions, and risk and compliance services. Key public industry players in each sub-sector are categorized as follows:

Sub-sector

Mean Public Trading Multiples(1)

Description of Business Platform

Key Select IndustryLeadership

Business **Process** Outsourcing

TEV / LTM Rev: 2.13x TEV / LTM EBITDA: 13.1x On-shore and off-shore outsourced third-party solutions

- Cognizant
- NTT Data
- Computershare Concentrix
- SYNNEX
- ExlService
- Teleperformance TELUS
- - Firstsource Solutions TTEC
- Genpact
- WNS
- **IBEX**

Diversified Data & Information Services

TEV / LTM Rev: 6.22x TEV / LTM EBITDA: 20.4x Providers of data, analytics, and business information services

- Clarivate
- Research Solutions
- Equifax
- Teradata
- Experian Informa
- **Thomson Reuters** Verisk Analytics
- RELX
- Wolters Kluwer

Data & Financial & Media

TEV / LTM Rev: 5.95x TEV / LTM EBITDA: 20.0x Companies offering research, insights, and analytics related to financial market data

- FactSet Research
- Ipsos
- Systems
- Moody's
- Fidelity National
- Morningstar Information Services • S&P Global
- Forrester Research
- Gartner

Governance, Risk, and Compliance Services

TEV / LTM Rev: 4.56x TEV / LTM EBITDA: 15.1x Providers of compliance and risk management solutions

- Broadridge Financial
 NetApp
- Solutions
- Fiserv
- Oracle
- International
- SAP
- **Business Machines**
- Workday

HR Staffing & Professional Services

TEV / LTM Rev: 0.89x TEV / LTM EBITDA: 8.3x Workforce solutions

- Adecco Group
- Korn Ferry
- AMN Healthcare
- ManpowerGroup
- Services
- Marsh & McLennan
- ASGN
- PageGroup
- Capita plc CBIZ
- Randstad
- Resources
- Havs
- Connection
- Heidrick & Struggles **Kelly Services**
- Robert Half Intl.
- TrueBlue

Kforce

Source: Market statistics sourced from Capital IQ and based on 2/28/2023 (1) Valuation Multiples represent Enterprise Value to LTM Revenue and LTM EBITDA at 2/28/2023



Professional Services Overview (cont.)

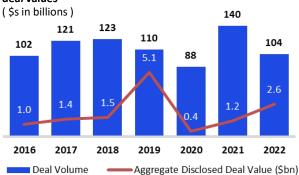
Sub-sector	Mean Public Trading Multiples(1)	Description of Business Platform	Key Select IndustryLeadership
Human Resource Outsourcing	TEV / LTM Rev: 3.58x TEV / LTM EBITDA: 14.8x	Outsourced human capital management service offerings	 Aon Automatic Data Processing Barrett Business Services Insperity Paychex TriNet Group Willis Towers Watson
IT Consulting	TEV / LTM Rev: 2.16x TEV / LTM EBITDA: 12.7x	Providers of information technology solutions	 Accenture Atos Infosys Capgemini CGI Conduent DXC Technology HCL Technologies Infosys Tata Consultancy Services Tech Mahindra Wipro
Specialty Consulting	TEV / LTM Rev: 1.88x TEV / LTM EBITDA: 14.1x	Advisory, consulting, and analytic service offerings	 Booz Allen Hamilton CACI International CRA International FTI Consulting Huron Consulting Perficient The Hackett Group

Sector Perspectives: U.S. Staffing & Human Capital Services

Staffing services remains an attractive sector for investors for multiple reasons:

- The staffing industry is characterized by high fragmentation, which offers significant growth potential through strategic M&A opportunities
- Visible and recurring revenue streams, and a flexible cost base provides for predictable cash flows
- Low capital intensity (asset-light model) allows for growth opportunities with limited capital investment
- Sustained industry demand is driven through the increasingly common strategy for corporations to utilize temporary staffing as a flexible way to scale operations

U.S. financial sponsor M&A activity and aggregate reported deal values



Notable recent staffing services M&A activity by financial sponsors

Date	Target	Acquiror
Jan-23	Queen Consulting Group	Talent Group / Osceola Capital
Jan-23	Agency WorX	WorkGenius Group / SFO - Swiss Family Office SA
Dec-22	Rayne Staffing	Critical Energy Infrastructure Services / White Wolf Capital
Dec-22	SpringBoard Healthcare Group	Ingenovis Health / Trilantic North America
Oct-22	DecisionPathHR	PeopleShare / Trivest Partners
Aug-22	Barton & Associates	H.I.G Capital
Apr-22	Epic Staffing Group ⁽²⁾	The Pritzker Organization
Apr-22	VISTA Staffing Solutions	Ingenovis Health / Trilantic North America

Source: Market statistics sourced from Capital IQ and based on 2/28/2023. Industry data sourced from publicly available information (1) Valuation Multiples represent Enterprise Value to LTM Revenue and LTM EBITDA at 2/28/2023

(2) The Pritzker Organization acquired Epic Staffing Group for a total consideration of \$675m at a valuation of \$11.3x EV / LTM EBITDA and \$1.3x E

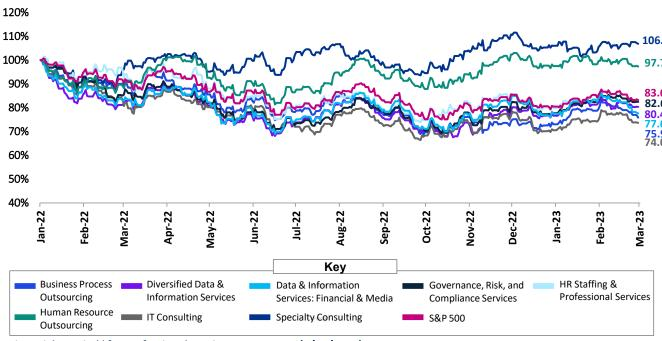


Professional Services Public Markets Update

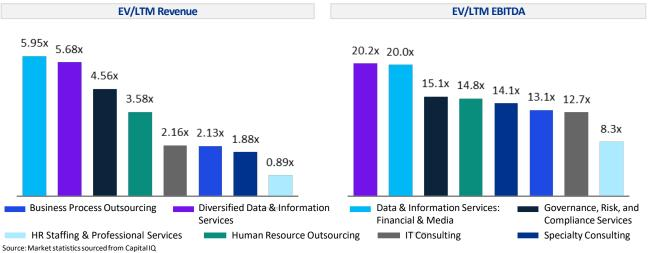
LTM Professional Services subsectors performance has varied relative to the S&P 500 (-16.7% as of Feb-23)

		Mean EV/LTM
Sub-sectors	Performance (1/1/22 - 2/28/23)	EBITDA Multiples
Business Process Outsourcing	(24.1%)	13.1x
Diversified Data & Information Services	(19.6%)	20.2x
Data & Information Services: Financial & Media	(22.4%)	20.0x
Governance, Risk, and Compliance Services	(17.5%)	15.1x
HR Staffing & Professional Services	(17.8%)	8.3x
Human Resource Outsourcing	(2.7%)	14.8x
IT Consulting	(26.3%)	12.7x
Specialty Consulting	6.9%	14.1x
S&P 500	(16.7%)	

2022 to YTD Feb-23 Indexed Stock Performance



Financial Metrics(1) for Professional Services Peer Groups (2/28/2023)



 $(1) \ Financial \, metrics \, represent \, the \, average \, of \, constituents \, reporting \, in \, respective \, category \, and \, r$



Professional Services M&A Market Commentary

- Quarter-over-quarter, the global Q4 2022 transaction activity decreased by 4.2% compared to Q3 2022. Over the same period, the announced transaction value decreased from \$70.0bn in Q3 to \$32.3bn in Q4
- Three large transactions with a combined aggregate deal value of ~\$37bn were announced in Q3 2022 and were the main driver of the quarter-over-quarter decrease in aggregate deal value

Professional Services Announced Deal Volume and Value(1)

Deal Volume (# of transactions); Deal Value (\$ in bn)



Recent Notable U.S. Professional Services Deals

January 2023

Flatworld Solutions / Boyne Capital Partners

Boyne Capital Partners, a lower middle market private equity firm, has acquired Flatworld Solutions for an undisclosed consideration. Flatworld Solutions offers business process outsourcing and automation services

KPMG December 2022

Checkpoint Learning, West LegalEdcenter, and Compliance Learning / CeriFi & LRN Corporation; Leeds Equity Advisors

CeriFi and LRN Corporation, two education services platforms backed by Leeds Equity Advisors, have acquired Checkpoint Learning, West LegalEdcenter, and Compliance Learning from Thomson Reuters

October 2022

Nielsen Holdings / Brookfield Business Partners

Elliott Management Corporation and Brookfield Business Partners have acquired Nielsen Holdings for \$16.1bn, 4.50x LTM Revenue, and 13.4x LTM EBITDA. Nielsen Holdings offers audience measurement, data, and analytics services

KPMG September 2022

OneSource Operational Transfer Pricing, Documenter, and Property Tax Software / Ryan

Ryan, a leading global tax services and software provider, acquired multiple product lines from Thomson Reuters; OneSource Property Tax, a software for managing property taxes, and OneSource Transfer Pricing, a transfer pricing solution for multinational corporations

January 2023

November 2022

October 2022

CMIT Solutions / Hammond, Kennedy, Whitney & Company

Hammond, Kennedy, Whitney & Company, a middle market private equity firm, investing in the technology sector, has acquired CMIT Solutions, a franchisor of IT Managed Services providing information technology and cybersecurity solutions. Transaction terms were undisclosed

HBR Consulting / Renovus Capital

Renovus Capital, a middle market private equity firm with a focus on technology and professional services, has acquired HBR Consulting for an undisclosed value. HBR Consulting provides law firms and corporate law departments with strategic guidance, operational improvement, and technology solutions

PSG Global Solutions / Teleperformance

Teleperformance, a provider of outsourced customer and citizen experience management and related digital services, has acquired PSG Global Solutions for \$300mm (6.25x LTM Revenue). PSG Global Solutions offers digital recruitment process outsourcing services

September 2022

ManTech International Corporation / The Carlyle Group

The Carlyle Group's private equity arm has acquired ManTech International for \$4.4bn, 1.67x LTM Revenue, and 13.6x LTM EBITDA. ManTech International offers technology solutions including cyber, mission and enterprise IT, and data analytics

(1) Market statistics sourced from Capital IQ, Merger Market, Pitchbook, Wall Street research, press releases. Notes: M&A analysis based on deals announced during respective periods. Deal value represents aggregate deal value for disclosed transactions for time periods noted above



Select Public Professional Services Companies

Public Markets Key Trading Statistics (2/28/2023)

		l Share Price Change	LTM F	inancials		Multiples Value To:
Sub-sectors Sub-sectors	1/1/21 - 2/28/23	1/1/22 - 2/28/23	Gross Margin	EBITDA Margin	LTM Revenue	LTM EBITDA
Business Process Outsourcing	7.5%	(24.1%)	29.1%	15.4%	2.13x	13.1x
Data & Information Services: Financial & Media	11.5%	(22.4%)	60.2%	27.4%	5.95x	20.0x
Diversified Data & Information Services	6.6%	(19.6%)	50.1%	30.0%	6.22x	20.4x
Governance, Risk, and Compliance Services	(6.5%)	(17.5%)	60.4%	23.4%	4.56x	15.1x
HR Staffing & Professional Services	14.8%	(17.8%)	28.1%	9.5%	0.89x	8.3x
Human Resource Outsourcing	27.1%	(2.7%)	38.8%	21.5%	3.58x	14.8x
IT Consulting	(0.2%)	(26.3%)	27.4%	15.7%	2.16x	12.7x
Specialty Consulting	38.0%	6.9%	32.8%	13.8%	1.88x	14.1x
Professional Services Sector Mean	11.6%	(16.8%)	38.0%	18.0%	3.00x	13.9x

Public Markets Detail (2/28/2023)

	<u>-</u>		Marke	et Data			M Financia	ls			Multiples Value To:	
Company	Country	Share Price	% 52-Wk High	Market Cap ⁽¹⁾	Enterprise Value ⁽²⁾	Revenue	Gross Margin	EBITDA Margin	LTM Revenue	LTM EBITDA	CY 2023 Revenue	CY 2023 EBITDA
Business Process Outsourcing												
NTT DATA Corporation	JP	\$13.88	65.5%	\$19,466	\$37,218	\$23,582	26.4%	15.3%	1.58x	10.3x	1.23x	9.7x
Cognizant Technology Solutions Corporation	US	\$62.63	67.0%	\$31,897	\$30,943	\$19,428	36.2%	18.3%	1.59x	8.7x	1.57x	8.7x
Teleperformance SE	FR	\$261.15	68.9%	\$15,427	\$18,235	\$8,715	32.6%	16.8%	2.09x	12.4x	1.96x	9.2x
SYNNEX Corporation	US	\$96.52	83.8%	\$9,132	\$13,119	\$62,344	6.4%	2.9%	0.21x	7.2x	0.20x	6.9x
Computershare Limited	AU	\$16.75	87.5%	\$10,110	\$11,754	\$2,913	19.0%	26.1%	4.04x	15.5x	3.64x	8.7x
Genpact Limited	BM	\$47.73	97.7%	\$8,731	\$9,755	\$4,371	35.3%	15.8%	2.23x	14.1x	2.09x	11.0x
Concentrix Corporation	US	\$136.84	66.6%	\$6,951	\$9,530	\$6,324	35.7%	15.5%	1.51x	9.7x	1.40x	8.5x
TELUS International (Cda) Inc.	CA	\$21.31	67.6%	\$5,688	\$6,527	\$2,468	23.6%	20.7%	2.64x	12.7x	2.18x	9.2x
ExlService Holdings, Inc.	US	\$164.51	86.1%	\$5,478	\$5,494	\$1,412	36.5%	17.7%	3.89x	22.0x	3.45x	16.2x
WNS (Holdings) Limited	IN	\$86.92	97.5%	\$4,184	\$4,372	\$1,208	34.7%	15.1%	3.62x	24.0x	3.49x	16.2x
TTEC Holdings, Inc.	US	\$40.26	45.5%	\$1,901	\$2,890	\$2,444	25.6%	12.3%	1.18x	9.6x	1.16x	9.2x
Firstsource Solutions Limited	IN	\$1.36	80.4%	\$932	\$1,079	\$726	34.2%	13.3%	1.49x	11.1x	1.39x	9.3x
IBEX Limited	US	\$27.95	89.0%	\$510	\$562	\$520	29.7%	10.7%	1.08x	10.1x	0.98x	6.6x
Mean							29.1%	15.4%	2.13x	13.1x	1.96x	10.0x
Median							33.4%	15.7%	1.84x	11.8x	1.77x	9.2x
Diversified Data & Information Services												
RELX PLC	GB	\$30.33	97.5%	\$57,709	\$65,431	\$10,305	64.4%	31.0%	6.35x	20.5x	5.87x	15.6x
Thomson Reuters Corporation	CA	\$121.46	98.4%	\$57,605	\$61,075	\$6,627	35.4%	28.0%	9.22x	32.9x	8.80x	22.6x
Experian plc	IE	\$33.98	88.8%	\$31,033	\$35,215	\$6,474	36.7%	26.6%	5.44x	20.4x	5.16x	14.4x
Wolters Kluwer N.V.	NL	\$116.19	98.1%	\$28,798	\$31,209	\$5,828	71.1%	30.4%	5.36x	17.6x	5.20x	16.1x
Equifax Inc.	US	\$202.53	83.1%	\$24,807	\$30,431	\$5,122	57.5%	32.3%	5.94x	18.4x	5.72x	17.1x
Verisk Analytics, Inc.	US	\$171.11	77.0%	\$26,470	\$30,327	\$2,497	67.0%	50.0%	12.15x	24.3x	11.75x	21.7x
Clarivate Plc	GB	\$10.13	57.9%	\$6,830	\$13,355	\$2,660	64.1%	36.7%	5.02x	13.7x	5.04x	12.0x
Informa plc	GB	\$8.10	96.1%	\$11,382	\$11,720	\$2,726	8.0%	22.3%	4.30x	19.3x	3.59x	12.6x
Teradata Corporation	US	\$40.76	79.9%	\$4,109	\$4,177	\$1,795	60.7%	13.7%	2.33x	17.0x	2.29x	9.4x
Mean							50.1%	30.0%	6.22x	20.4x	5.94x	15.7x
Median							59.1%	29.2%	5.40x	18.8x	5.18x	15.2x

 $Source: Market \, statistics \, sourced \, from \, Capital \, IQ$

All figures in USD and in millions (except share price data), where applicable, converted at rates as of 2/28/2023

(1) Market Capitalization based on closing share prices as of 2/28/2023

⁽²⁾ Enterprise Value (EV) equals Market Capitalization plus Debt, Preferred Equity, and Minority Interest, minus Cash and Cash Equivalents



Select Public Professional Services Companies (cont.)

Public Markets Detail (2/28/2023)

			Marke	et Data			M Financia	ls			Multiples Value To:	
Company	Country	Share Price	% 52-Wk High	Market Cap ⁽¹⁾	Enterprise Value ⁽²⁾	Revenue	Gross Margin	EBITDA Margin	LTM Revenue	LTM EBITDA	CY 2023 Revenue	CY 2023 EBITDA
Data & Information Services: Financial & Med	lia											
S&P Global Inc.	US	\$341.20	80.6%	\$109,866	\$123,573	\$11,181	66.3%	44.5%	11.05x	24.8x	9.96x	21.3x
Moody's Corporation	US	\$290.15	83.8%	\$53,155	\$59,568	\$5,468	70.5%	42.7%	10.89x	25.5x	10.19x	22.9x
Fidelity National Information Services, Inc.	US	\$63.37	59.4%	\$37,511	\$56,062	\$14,528	39.3%	27.6%	3.86x	14.0x	3.89x	9.3x
Gartner, Inc.	US	\$327.81	91.5%	\$25,917	\$28,371	\$5,476	69.1%	24.0%	5.18x	21.6x	4.79x	21.5x
FactSet Research Systems Inc.	US	\$414.55	87.4%	\$15,857	\$17,465	\$1,924	53.7%	35.4%	9.08x	25.6x	8.21x	22.9x
Morningstar, Inc.	US	\$207.33	70.6%	\$8,807	\$9,716	\$1,871	58.3%	16.4%	5.19x	31.6x	4.68x	23.3x
Ipsos SA	FR	\$61.68	93.1%	\$2,728	\$2,962	\$2,571	66.3%	16.8%	1.15x	6.9x	1.11x	7.0x
Forrester Research, Inc.	US	\$32.89	55.2%	\$627	\$625	\$538	58.4%	12.0%	1.16x	9.7x	1.18x	9.2x
Mean							60.2%	27.4%	5.95x	20.0x	5.50x	17.2x
Median							62.3%	25.8%	5.19x	23.2x	4.74x	21.4x
Governance, Risk, and Compliance Services												
Oracle Corporation	US	\$87.40	95.8%	\$235,653	\$319,692	\$46,073	76.1%	39.9%	6.94x	17.4x	6.18x	13.6x
International Business Machines Corporation	US	\$129.30	84.4%	\$117,289	\$162,641	\$60,530	54.0%	20.4%	2.69x	13.1x	2.59x	10.4x
SAPSE	DE	\$114.10	95.3%	\$132,903	\$135,452	\$32,991	71.8%	20.8%	4.11x	19.8x	3.89x	12.2x
Fisery, Inc.	US	\$115.09	97.5%	\$72,291	\$94,419	\$17,737	54.9%	38.7%	5.32x	13.7x	5.29x	12.1x
Workday, Inc.	US	\$185.47	74.2%	\$48,040	\$45,167	\$6,216	72.4%	2.3%	7.27x	NM	6.27x	21.7x
Broadridge Financial Solutions, Inc.	US	\$140.78	76.8%	\$16,569	\$20,650	\$5,833	27.9%	21.0%	3.54x	16.9x	3.32x	14.2x
NetApp, Inc.	US	\$64.55	71.6%	\$13,915	\$13,162	\$6,461	65.4%	20.6%	2.04x	9.9x	2.14x	8.3x
Mean		φο	71.070	Ų13,313	V10,10L	70,101	60.4%	23.4%	4.56x	15.1x	4.24x	13.2x
Median							65.4%	20.8%	4.11x	15.3x	3.89x	12.2x
HR Staffing & Professional Services												
Marsh & McLennan Companies, Inc.	US	\$162.14	88.5%	\$80,190	\$92,449	\$20,720	42.9%	25.3%	4.46x	17.7x	4.18x	15.4x
Randstad N.V.	NL	\$61.68	93.5%	\$11,266	\$12,515	\$29,462	20.9%	4.5%	0.42x	9.5x	0.44x	8.5x
Adecco Group AG	СН	\$35.73	75.1%	\$5,899	\$8,991	\$25,265	21.0%	3.3%	0.36x	10.7x	0.37x	9.2x
Robert Half International Inc.	US	\$80.62	65.9%	\$8,541	\$8,120	\$7,238	42.7%	14.1%	1.12x	7.9x	1.19x	10.6x
ASGN Incorporated	US	\$88.80	71.4%	\$4,378	\$5,429	\$4,581	29.9%	10.9%	1.19x	10.8x	1.15x	9.6x
ManpowerGroup Inc.	US	\$84.88	79.6%	\$4,297	\$5,027	\$19,828	18.0%	3.7%	0.25x	6.9x	0.26x	8.4x
AMN Healthcare Services, Inc.	US	\$90.01	69.8%	\$3,696	\$4,493	\$5,243	32.7%	14.9%	0.86x	5.8x	1.07x	7.1x
CBIZ, Inc.	US	\$50.09	96.6%	\$2,510	\$2,979	\$1,412	15.8%	14.3%	2.11x	14.8x	1.94x	14.1x
Korn Ferry	US	\$55.89	81.0%	\$2,946	\$2,883	\$2,836	26.9%	16.8%	1.02x	6.1x	1.06x	7.1x
Hays plc	GB	\$1.43	86.5%	\$2,291	\$2,398	\$8,870	6.9%	3.1%	0.27x	8.6x	0.29x	7.1x
PageGroup plc	GB	\$5.41	77.6%	\$1,722	\$1,680	\$2,254	54.6%	12.7%	0.75x	5.9x	0.73x	6.6x
Capita plc	GB	\$0.35	95.2%	\$585	\$1,494	\$3,632	23.8%	0.3%	0.41x	NM	0.44x	5.0x
Kforce Inc.	US	\$62.49	80.0%	\$1,213	\$1,259	\$1,711	29.3%	7.0%	0.74x	10.5x	0.75x	10.3x
TrueBlue, Inc.	US	\$18.70	61.7%	\$614	\$604	\$2,254	26.7%	4.4%	0.27x	6.2x	0.30x	11.2x
Resources Connection, Inc.	US	\$18.06	77.9%	\$607	\$559	\$826	40.2%	12.5%	0.68x	5.4x	0.73x	6.3x
Kelly Services, Inc.	US	\$16.73	72.7%	\$619	\$537	\$4,965	20.4%	2.1%	0.11x	5.2x	0.11x	5.6x
Heidrick & Struggles International, Inc.	US	\$34.33	79.8%	\$682	\$143	\$1,073	24.7%	11.4%	0.13x	1.2x	0.15x	1.4x
Mean							28.1%	9.5%	0.89x	8.3x	0.89x	8.4x
Median							26.7%	10.9%	0.68x	7.4x	0.73x	8.4x

 $Source: Market \, statistics \, sourced \, from \, Capital \, IQ$

All figures in USD and in millions (except share price data), where applicable, converted at rates as of 2/28/2023

(1) Market Capitalization based on closing share prices as of 2/28/2023

⁽²⁾ Enterprise Value (EV) equals Market Capitalization plus Debt, Preferred Equity, and Minority Interest, minus Cash and Cash Equivalents



Select Public Professional Services Companies (cont.)

Public Markets Detail (2/28/2023)

			Marke	et Data			M Financia	ls			Multiples Value To:	
Company	Country	Share Price	% 52-Wk High	Market Cap ⁽¹⁾	Enterprise Value ⁽²⁾	Revenue	Gross Margin	EBITDA Margin	LTM Revenue	LTM EBITDA	CY 2023 Revenue	CY 202:
Human Resource Outsourcing												
Automatic Data Processing, Inc.	US	\$219.82	80.0%	\$91,083	\$93,139	\$17,247	46.0%	27.2%	5.40x	19.9x	5.06x	18.6x
Aon plc	IE	\$304.05	88.9%	\$62,374	\$73,124	\$12,479	46.7%	30.5%	5.86x	19.2x	5.53x	16.9x
Paychex, Inc.	US	\$110.40	77.8%	\$39,796	\$39,408	\$4,817	70.5%	43.8%	8.18x	18.7x	7.69x	17.2
Willis Towers Watson Public Limited Company	GB	\$234.36	90.5%	\$24,978	\$29,276	\$8,866	45.9%	26.5%	3.30x	12.5x	3.16x	12.0
TriNet Group, Inc.	US	\$82.87	80.2%	\$4,971	\$5,093	\$4,885	22.9%	11.6%	1.04x	9.0x	4.05x	10.7
Insperity, Inc.	US	\$124.09	98.5%	\$4,697	\$4,376	\$5,939	17.0%	4.7%	0.74x	15.8x	0.67x	11.9
Barrett Business Services, Inc.	US	\$95.98	95.2%	\$668	\$558	\$1,054	22.3%	5.9%	0.53x	8.9x	0.49x	8.0
Mean							38.8%	21.5%	3.58x	14.8x	3.81x	13.6
Median							45.9%	26.5%	3.30x	15.8x	4.05x	12.0
IT Consulting												
Accenture plc	IE	\$265.55	76.9%	\$167,227	\$165,315	\$62,377	32.0%	17.0%	2.65x	15.6x	2.53x	13.5
Tata Consultancy Services Limited	IN	\$40.10	86.4%	\$146,733	\$141,048	\$26,207	43.0%	25.7%	5.38x	21.0x	4.77x	17.8
Infosys Limited	IN	\$18.01	77.3%	\$74,122	\$72,647	\$17,937	29.7%	23.2%	4.05x	17.5x	3.74x	15.4
Capgemini SE	FR	\$188.80	86.1%	\$32,699	\$38,395	\$23,506	13.0%	12.5%	1.63x	13.1x	1.57x	11.0
HCL Technologies Limited	IN	\$13.04	88.7%	\$35,315	\$34,045	\$12,344	36.4%	21.2%	2.76x	13.0x	2.55x	11.2
Wipro Limited	IN	\$4.69	62.8%	\$25,660	\$23,302	\$10,652	28.5%	17.8%	2.19x	12.3x	2.01x	10.6
CGI Inc.	CA	\$89.92	97.1%	\$21,230	\$23,104	\$9,772	30.9%	17.5%	2.36x	13.5x	2.20x	11.1
Tech Mahindra Limited	IN	\$13.32	69.9%	\$11,717	\$11,237	\$6,246	32.2%	13.9%	1.80x	12.9x	1.63x	10.2
DXC Technology Company	US	\$27.74	77.1%	\$6,382	\$10,350	\$14,847	21.4%	18.2%	0.70x	3.8x	0.72x	4.5
Atos SE	FR	\$14.27	44.1%	\$1,569	\$4,696	\$12,120	3.1%	4.9%	0.39x	7.9x	0.41x	4.3
ICF International, Inc.	US	\$99.49	82.0%	\$1,875	\$2,640	\$1,780	36.3%	9.4%	1.48x	15.8x	1.34x	12.4
Conduent Incorporated	US	\$3.98	67.6%	\$869	\$1,958	\$3,858	21.8%	7.7%	0.51x	6.6x	0.52x	4.9
Mean							27.4%	15.7%	2.16x	12.7x	2.00x	10.6
Median							30.3%	17.2%	1.99x	13.0x	1.82x	11.0
Specialty Consulting												
Booz Allen Hamilton Holding Corporation	US	\$94.73	84.2%	\$12,530	\$15,236	\$9,064	23.2%	9.3%	1.68x	18.0x	1.56x	14.5
CACI International Inc	US	\$293.00	91.8%	\$6,690	\$8,436	\$6,481	34.4%	10.0%	1.30x	13.0x	1.25x	11.6
FTI Consulting, Inc.	US	\$183.71	96.5%	\$6,107	\$6,184	\$3,029	31.8%	11.9%	2.04x	17.2x	1.84x	15.3
Huron Consulting Group Inc.	US	\$70.19	87.0%	\$1,254	\$1,581	\$1,132	30.6%	11.6%	1.40x	12.1x	1.30x	10.7
Perficient, Inc.	US	\$70.80	60.8%	\$2,456	\$2,849	\$905	38.9%	20.0%	3.15x	15.7x	2.90x	12.3
CRA International, Inc.	US	\$124.47	97.2%	\$888	\$1,033	\$591	30.8%	12.1%	1.75x	14.4x	1.67x	14.1
The Hackett Group, Inc.	US	\$18.64	75.2%	\$500	\$531	\$290	39.9%	21.4%	1.83x	8.5x	1.81x	8.1
Mean							32.8%	13.8%	1.88x	14.1x	1.76x	12.4
Median							31.8%	11.9%	1.75x	14.4x	1.67x	12.3
Total Mean							38.3%	18.1%	2.98x	13.9x	2.84x	11.9
Total Median							34.7%	16.6%	2.04x	13.1x	1.96x	11.0

 $Source: Market \, statistics \, sourced \, from \, Capital \, IQ$

All figures in USD and in millions (except share price data), where applicable, converted at rates as of 2/28/2023

(1) Market Capitalization based on closing share prices as of 2/28/2023

⁽²⁾ Enterprise Value (EV) equals Market Capitalization plus Debt, Preferred Equity, and Minority Interest, minus Cash and Cash Equivalents



U.S. Professional Services Transaction History

Feb 23 Sulo Kom Ferry	Closed Date	Target	Buyer	Enterprise Value (\$mm)	EV / LTM Revenue	EV / LTM EBITDA
Personify	Feb-23	Salo	Kom Ferry	NA	NA	NA
Jan 23 CMIT Solutions Harmond, Kennedy, Whitney & Company NA NA NA Jan 23 HTW Harmond, Kennedy, Whitney & Company NA NA NA Jan 23 Accufund i3 Verticals NA NA NA Dec 22 Utegration Cognizant Technology Solutions Corporation \$209 NA NA Dec 22 Personnel Decisions Research Institutes Pearson \$190 NA NA Nov 22 Magna Legal Services Odpsey Investment Partners NA NA NA Nov 22 Advisory Business of HBR Consulting Renows Capital Partners NA NA NA Nov 22 Su Charles Consulting Group NIIT \$23 NA NA Nov 22 Neors Advent International Corporation \$185 NA NA Nov 22 Recors Advent International Corporation \$185 NA NA Nov 22 Recors Advent Management \$150 0.53x 4.8x Oct 22 AlEAD	Jan-23	Flatworld Solutions	Boyne Capital Partners	NA	NA	NA
Jan-23 HTW Hammond, Kennedy, Whitney & Company NA NA NA Jan-23 Accufund 13 Verticals NA NA NA NA Dec-22 Utegration Cognizant Technology Solutions Corporation \$209 NA NA Dec-22 Personnel Decisions Research Institutes Pearson \$190 NA NA Nov-22 Magna Legal Services Odyssey Investment Partners NA NA NA Nov-22 Advisory Business of HBR Consulting Renovus Capital Partners NA NA NA Nov-22 St. Charles Consulting Group NIIT \$23 NA NA Nov-22 Record Advisory Business of HBR Consulting AMM Human Services International \$155 NA NA Nov-22 Equus Workforce Solutions APM Human Services International \$154 0.53x 4.8c Oct-22 AHEAD Berkine Partners NA NA NA Oct-22 Ness Technologies BKR & Co. \$500 NA NA	Jan-23	Personify	Wilson Human Capital Group / 3i Group	NA	NA	NA
Dec-22 Uregration	Jan-23	CMIT Solutions	Hammond, Kennedy, Whitney & Company	NA	NA	NA
Dec-22 Utegration Cognizant Technology Solutions Corporation \$209 NA NA Dec-22 Personnel Deckions Research Institutes Pearson \$190 NA NA Nov-22 Magna Legal Services Odyssey Investment Partners NA NA NA Nov-22 Advisory Business of HBR Consulting Renovus Capital Partners NA NA NA Nov-22 St. Charles Consulting Group NIIT \$23 NA NA Nov-22 Neoris Advent International Corporation \$185 NA NA Nov-22 Equus Workforce Solutions APM Human Services International \$154 0.53x 4.8x Oct-22 AHEAD Berischire Partners NA NA NA Oct-22 Ness Technologies RKR & Co. \$500 NA NA Oct-22 Ness Technologies RKR & Co. \$500 NA NA Oct-22 Avalura Vista Equity Partners Management \$8,368 10.60x NM Oct-22 <td< td=""><td>Jan-23</td><td>HTW</td><td>Hammond, Kennedy, Whitney & Company</td><td>NA</td><td>NA</td><td>NA</td></td<>	Jan-23	HTW	Hammond, Kennedy, Whitney & Company	NA	NA	NA
Dec-22 Personnel Decisions Research Institutes Pearson \$190 NA NA Nov-22 Magna Legal Services Odyssey Investment Partners NA NA NA Nov-22 Advisory Business of HBR Consulting Renovus Capital Partners NA NA NA Nov-22 Advisory Business of HBR Consulting Renovus Capital Partners NA NA NA Nov-22 Activate Consulting Group NIIT \$23 NA NA Nov-22 Neoris Advent International Corporation \$185 NA NA Nov-22 Equus Workforce Solutions APM Human Services International \$155 NA NA Nov-22 Equus Workforce Solutions APM Human Services International \$154 0.53x 4.8x Oct-22 Ness Technologies RKR & Co. \$500 NA NA Oct-22 Ness Technologies RKR & Co. \$500 NA NA Oct-22 Annex Technologies Corp. Perflicient \$335 1.82x NA	Jan-23	AccuFund	i3 Verticals	NA	NA	NA
Nov-22 Magna Legal Services Odyssey Investment Partners NA NA NA Nov-22 Advisory Business of HBR Consulting Renows Capital Partners NA NA NA Nov-22 St. Charles Consulting Group NIIT \$23 NA NA Nov-22 Neoris Advent International Corporation \$185 NA NA Nov-22 Equus Workforce Solutions APM Human Services International \$154 0.53x 4.8x Oct-22 AHEAD Berkshire Partners NA NA NA Oct-22 Ness Technologies MKR & Co. \$500 NA NA Oct-22 PSG Global Solutions Teleperformance \$300 6.25x NA Oct-22 Avalara Vista Equity Partners Management \$8,368 10.60x NM Oct-22 Amex Technologies Corp. Perficient \$33 1.82x NA Oct-22 Amex Technologies Corp. Perficient \$33 1.82x NA Oct-22 RaterOne	Dec-22	Utegration	Cognizant Technology Solutions Corporation	\$209	NA	NA
Nov-22 Advisory Business of HBR Consulting Renows Capital Partners NA NA NA Nov-22 St. Charles Consulting Group NIIT \$23 NA NA Nov-22 St. Charles Consulting Group NIIT \$23 NA NA Nov-22 St. Charles Consulting Group Advent International Corporation \$185 NA NA Nov-22 Equus Workforce Solutions APM Human Services International \$154 0.53x 4.8x Oct-22 AHEAD Berkshire Partners NA NA NA Oct-22 Ness Technologies BKR & Co. \$500 NA NA Oct-22 Avalara Vista Equity Partners Management \$8,368 10.60x NM Oct-22 Anex Technologies Corp. Perficient \$35 1.82x NA Oct-22 Anex Technologies Corp. Perficient \$35 1.82x NA Oct-22 Anex Technologies Brookfield Business Partners; Elliott Management \$15,763 4.50x 13.4x Oct-22	Dec-22	Personnel Decisions Research Institutes	Pearson	\$190	NA	NA
Nov-22 St. Charles Consulting Group NIIT \$23 NA NA Nov-22 Neoris Advent International Corporation \$185 NA NA Nov-22 Equus Workforce Solutions APM Human Services International \$154 0.53x 4.8x Oct-22 AHEAD Berkshire Partners NA NA NA Oct-22 Ness Technologies &KR & Co. \$500 NA NA Oct-22 PSG Global Solutions Teleperformance \$300 6.25x NA Oct-22 Avalara Vista Equity Partners Management \$8,368 10.60x NM Oct-22 Amex Technologies Corp. Perficient \$35 1.82x NA Oct-22 Amex Technologies Corp. Perficient \$35 1.82x NA Oct-22 Amex Technologies Corp. Perficient \$35 1.82x NA Oct-22 Amex Technologies \$15,763 4.50x 13.4x Oct-22 RafterOne The Interpublic Group of Companies	Nov-22	Magna Legal Services	Odyssey Investment Partners	NA	NA	NA
Nov-22 Neoris Advent International Corporation \$125 NA NA Nov-22 Equius Workforce Solutions APM Human Services International \$154 0.53x 4.8x Oct-22 AHEAD Berkshire Partners NA NA NA NA Oct-22 Ness Technologies BKR & Co. \$500 NA NA Oct-22 PSG Global Solutions Teleperformance \$300 6.25x NA Oct-22 PSG Global Solutions Teleperformance \$300 6.25x NA Oct-22 Avalara Vista Equity Partners Management \$8,368 10.60x NM Oct-22 Ameex Technologies Corp. Perficient \$35 1.82x NA Oct-22 Nielsen Holdings Brookfield Business Partners; Elliott Management \$15,763 4.50x 13.4x Oct-22 Nielsen Holdings Corporation The Interpublic Group of Companies \$287 NA NA Oct-22 Spatial Business Systems Lake Travis Capital NA NA NA NA Oct-22 Stonebridge Consulting Group Accenture NA NA NA NA Oct-22 Talentherder RCM Technologies Signal Sign	Nov-22	Advisory Business of HBR Consulting	Renovus Capital Partners	NA	NA	NA
Nov-22 Equus Workforce Solutions APM Human Services International \$154 0.53x 4.8x Oct-22 AHEAD Berkshire Partners NA NA NA NA Oct-22 Ness Technologies KIKR & Co. \$500 NA NA Oct-22 PSG Global Solutions Teleperformance \$300 6.25x NA Oct-22 Avalara Vista Equity Partners Management \$8,368 10.60x NM Oct-22 Awalara Vista Equity Partners Management \$35 1.82x NA Oct-22 Ameex Technologies Corp. Perficient \$35 1.82x NA Oct-22 Nielsen Holdings Brookfield Business Partners; Elliott Management \$15,763 4.50x 13.4x Oct-22 Nielsen Holdings Corporation \$15,763 4.50x 13.4x Oct-22 Spatial Business Systems Lake Travis Capital NA NA NA Oct-22 Stonebridge Consulting Group Accenture NA NA NA NA Oct-22 Stonebridge Consulting Group Accenture NA NA NA NA Sep-22 Citrix Systems Evergreen Coast Capital; TIBCO Software / Vista Equity Partners Sep-22 Seneca Resources Caymus Equity Partners NA NA NA NA Sep-22 DiSA Global Solutions Audax Management Company NA NA NA NA Aug-22 Infinity Consulting Solutions Korn Ferry \$99 NA NA Aug-22 Infinity Consulting Solutions Korn Ferry Solution NA NA NA NA NA NA Jul-22 ServiceSource International Conporation Tallwind Capital Group NA NA NA NA NA NA	Nov-22	St. Charles Consulting Group	NIIT	\$23	NA	NA
Oct-22 Ness Technologies RKR & Co. S500 NA NA Oct-22 PSG Global Solutions Teleperformance S300 6.25x NA Oct-22 Avalara Vista Equity Partners Management S8,368 10.60x NM Oct-22 Ameex Technologies Corp. Perficient S35 1.82x NA Oct-22 Nielsen Holdings Brookfield Business Partners; Elliott Management S15,763 4.50x 13.4x Oct-22 RafterOne The Interpublic Group of Companies S287 NA NA Oct-22 Spatial Business Systems Lake Travis Capital NA NA NA Oct-22 Stonebridge Consulting Group Accenture NA NA NA Oct-22 Talentherder RCM Technologies S16 NA NA Sep-22 Citrix Systems Evergreen Coast Capital; TIBCO Software / Vista S16,655 5.18x 26.1x Sep-22 Seneca Resources Caymus Equity Partners NA NA NA NA Sep-22 ManTech International Corporation The Carlyle Group S4,337 1.67x 13.6x Sep-22 Patient Funding Alternatives Leonard Green & Partners NA NA NA NA Aug-22 Infinity Consulting Solutions Korn Ferry S99 NA NA Jul-22 ServiceSource International Corporation Tallwind Capital Group NA NA NA NA NA NA	Nov-22	Neoris	Advent International Corporation	\$185	NA	NA
Oct-22Ness TechnologiesBKR & Co.\$500NANAOct-22PSG Global SolutionsTeleperformance\$3006.25xNAOct-22AvalaraVista Equity Partners Management\$8,36810.60xNMOct-22Ameex Technologies Corp.Perficient\$351.82xNAOct-22Nielsen HoldingsBrookfield Business Partners; Elliott Management Corporation\$15,7634.50x13.4xOct-22RafterOneThe Interpublic Group of Companies\$287NANAOct-22Spatial Business SystemsLake Travis CapitalNANANAOct-22Stonebridge Consulting GroupAccentureNANANAOct-22TalentherderRCM Technologies\$16NANASep-22Citrix SystemsEvergreen Coast Capital; TIBCO Software / Vista Equity Partners\$16,655\$5.18x26.1xSep-22Seneca ResourcesCaymus Equity PartnersNANANASep-22Patient Funding AlternativesLeonard Green & PartnersNANANASep-22DISA Global SolutionsAudax Management CompanyNANANAAug-22Infinity Consulting SolutionsKorn Ferry\$99NANAJul-22ServiceSource InternationalConcentrix Corporation\$1720.86xNMJul-22Onix Networking CorporationTallwind Capital GroupNANANA	Nov-22	Equus Workforce Solutions	APM Human Services International	\$154	0.53x	4.8x
Oct-22 PSG Global Solutions Teleperformance \$300 6.25x NA Oct-22 Avalara Vista Equity Partners Management \$8,368 10.60x NM Oct-22 Ameex Technologies Corp. Perficient \$35 1.82x NA Oct-22 Nielsen Holdings Brookfield Business Partners; Elliott Management \$15,763 4.50x 13.4x Oct-22 Nielsen Holdings Brookfield Business Partners; Elliott Management \$15,763 4.50x 13.4x Oct-22 Spatial Business Systems Lake Travis Capital NA NA NA NA Oct-22 Stonebridge Consulting Group Accenture NA NA NA NA Oct-22 Stonebridge Consulting Group Accenture NA NA NA NA Oct-22 Talentherder RCM Technologies \$16 NA NA Sep-22 Citrix Systems Evergreen Coast Capital; TIBCO Software / Vista Equity Partners Sep-22 Seneca Resources Caymus Equity Partners NA NA NA Sep-22 ManTech International Corporation The Carlyle Group \$4,337 1.67x 13.6x Sep-22 Patient Funding Alternatives Leonard Green & Partners NA NA NA NA Aug-22 Infinity Consulting Solutions Audax Management Company NA NA NA Jul-22 ServiceSource International Concentrix Corporation \$172 0.86x NM Jul-22 ServiceSource International Concentrix Corporation Salvind Capital Group NA NA NA NA NA	Oct-22	AHEAD	Berkshire Partners	NA	NA	NA
Oct-22 Avalara Vista Equity Partners Management \$8,368 10.60x NM Oct-22 Ameex Technologies Corp. Perficient \$35 1.82x NA Oct-22 Nielsen Holdings Brookfield Business Partners; Elliott Management \$15,763 4.50x 13.4x Oct-22 RafterOne The Interpublic Group of Companies \$287 NA NA Oct-22 Spatial Business Systems Lake Travis Capital NA NA NA NA Oct-22 Stonebridge Consulting Group Accenture NA NA NA NA Oct-22 Talentherder RCM Technologies \$16 NA NA Sep-22 Citrix Systems Evergreen Coast Capital; TIBCO Software / Vista Equity Partners Sep-22 Seneca Resources Caymus Equity Partners NA NA NA NA Sep-22 ManTech International Corporation The Carlyle Group \$4,337 1.67x 13.6x Sep-22 Patient Funding Alternatives Leonard Green & Partners NA NA NA NA Aug-22 Infinity Consulting Solutions Korn Ferry \$99 NA NA Jul-22 ServiceSource International Concordation Tailwind Capital Group NA NA NA NA NA NA NA NA	Oct-22	Ness Technologies	RKR & Co.	\$500	NA	NA
Oct-22 Ameex Technologies Corp. Perficient \$35 1.82x NA Oct-22 Nielsen Holdings Brookfield Business Partners; Elliott Management Corporation \$15,763 4.50x 13.4x Oct-22 RafterOne The Interpublic Group of Companies \$287 NA NA Oct-22 Spatial Business Systems Lake Travis Capital NA NA NA NA Oct-22 Stonebridge Consulting Group Accenture NA NA NA NA Oct-22 Stonebridge Consulting Group Accenture Stonebridge Consulting Group Accenture NA NA NA Oct-22 Talentherder RCM Technologies S16 NA NA Sep-22 Citrix Systems Evergreen Coast Capital; TIBCO Software / Vista Equity Partners S16,655 5.18x 26.1x Sep-22 Seneca Resources Caymus Equity Partners NA NA NA NA Sep-22 ManTech International Corporation The Carlyle Group \$4,337 1.67x 13.6x Sep-22 Patient Funding Alternatives Leonard Green & Partners NA NA NA NA Aug-22 Infinity Consulting Solutions Korn Ferry \$99 NA NA Jul-22 ServiceSource International Concentrix Corporation \$172 0.86x NM Jul-22 ServiceSource International Concentrix Corporation Tailwind Capital Group NA NA NA NA NA NA	Oct-22	PSG Global Solutions	Teleperformance	\$300	6.25x	NA
Oct-22Nielsen HoldingsBrookfield Business Partners; Elliott Management Corporation\$15,7634.50x13.4xOct-22RafterOneThe Interpublic Group of Companies\$287NANAOct-22Spatial Business SystemsLake Travis CapitalNANANAOct-22Stonebridge Consulting GroupAccentureNANANAOct-22TalentherderRCM Technologies\$16NANASep-22Citrix SystemsEvergreen Coast Capital; TIBCO Software / Vista Equity Partners\$16,6555.18x26.1xSep-22Seneca ResourcesCaymus Equity PartnersNANANASep-22ManTech International CorporationThe Carlyle Group\$4,3371.67x13.6xSep-22Patient Funding AlternativesLeonard Green & PartnersNANANASep-22DISA Global SolutionsAudax Management CompanyNANANAAug-22Infinity Consulting SolutionsKorn Ferry\$99NANAJul-22ServiceSource InternationalConcentrix Corporation\$1720.86xNMJul-22Onix Networking CorporationTallwind Capital GroupNANANA	Oct-22	Avalara	Vista Equity Partners Management	\$8,368	10.60x	NM
Corporation \$15,763 4.50x 13.4x Oct-22 RafterOne The Interpublic Group of Companies \$287 NA NA Oct-22 Spatial Business Systems Lake Travis Capital NA NA Oct-22 Stonebridge Consulting Group Accenture NA NA NA Oct-22 Talentherder RCM Technologies \$16 NA NA Sep-22 Citrix Systems Evergreen Coast Capital; TIBCO Software / Vista Equity Partners \$16,655 5.18x 26.1x Sep-22 Seneca Resources Caymus Equity Partners NA NA NA Sep-22 ManTech International Corporation The Carlyle Group \$4,337 1.67x 13.6x Sep-22 DISA Global Solutions Audax Management Company NA NA NA Aug-22 Infinity Consulting Solutions Korn Ferry \$99 NA NA Jul-22 ServiceSource International Concentrix Corporation \$172 0.86x NM Jul-22 Onix Networking Corporation Tailwind Capital Group NA NA NA NA	Oct-22	Ameex Technologies Corp.	Perficient	\$35	1.82x	NA
Oct-22Spatial Business SystemsLake Travis CapitalNANANAOct-22Stonebridge Consulting GroupAccentureNANANAOct-22TalentherderRCM Technologies\$16NANASep-22Citrix SystemsEvergreen Coast Capital; TIBCO Software / Vista Equity Partners\$16,6555.18x26.1xSep-22Seneca ResourcesCaymus Equity PartnersNANANASep-22ManTech International CorporationThe Carlyle Group\$4,3371.67x13.6xSep-22Patient Funding AlternativesLeonard Green & PartnersNANANASep-22DISA Global SolutionsAudax Management CompanyNANANAAug-22Infinity Consulting SolutionsKorn Ferry\$99NANAJul-22ServiceSource InternationalConcentrix Corporation\$1720.86xNMJul-22Onix Networking CorporationTailwind Capital GroupNANANA	Oct-22	Nielsen Holdings	_	\$15,763	4.50x	13.4x
Oct-22Stonebridge Consulting GroupAccentureNANANAOct-22TalentherderRCM Technologies\$16NANASep-22Citrix SystemsEvergreen Coast Capital; TIBCO Software / Vista Equity Partners\$16,6555.18x26.1xSep-22Seneca ResourcesCaymus Equity PartnersNANANASep-22ManTech International CorporationThe Carlyle Group\$4,3371.67x13.6xSep-22Patient Funding AlternativesLeonard Green & PartnersNANANASep-22DISA Global SolutionsAudax Management CompanyNANANAAug-22Infinity Consulting SolutionsKorn Ferry\$99NANAJul-22ServiceSource InternationalConcentrix Corporation\$1720.86xNMJul-22Onix Networking CorporationTailwind Capital GroupNANANA	Oct-22	RafterOne	The Interpublic Group of Companies	\$287	NA	NA
Oct-22 Talentherder RCM Technologies \$16 NA NA Sep-22 Citrix Systems Evergreen Coast Capital; TIBCO Software / Vista Equity Partners \$16,655 5.18x 26.1x Sep-22 Seneca Resources Caymus Equity Partners NA NA NA NA Sep-22 ManTech International Corporation The Carlyle Group \$4,337 1.67x 13.6x Sep-22 Patient Funding Alternatives Leonard Green & Partners NA NA NA NA Sep-22 DISA Global Solutions Audax Management Company NA NA NA NA Aug-22 Infinity Consulting Solutions Korn Ferry \$99 NA NA Jul-22 ServiceSource International Concentrix Corporation Tailwind Capital Group NA NA NA NA NA	Oct-22	Spatial Business Systems	Lake Travis Capital	NA	NA	NA
Sep-22Citrix SystemsEvergreen Coast Capital; TIBCO Software / Vista Equity Partners\$16,6555.18x26.1xSep-22Seneca ResourcesCaymus Equity PartnersNANANASep-22ManTech International CorporationThe Carlyle Group\$4,3371.67x13.6xSep-22Patient Funding AlternativesLeonard Green & PartnersNANANASep-22DISA Global SolutionsAudax Management CompanyNANANAAug-22Infinity Consulting SolutionsKorn Ferry\$99NANAJul-22ServiceSource InternationalConcentrix Corporation\$1720.86xNMJul-22Onix Networking CorporationTailwind Capital GroupNANANA	Oct-22	Stonebridge Consulting Group	Accenture	NA	NA	NA
Sep-22Citrix SystemsEquity Partners\$16,655\$5.18X26.1XSep-22Seneca ResourcesCaymus Equity PartnersNANANASep-22ManTech International CorporationThe Carlyle Group\$4,3371.67x13.6xSep-22Patient Funding AlternativesLeonard Green & PartnersNANANASep-22DISA Global SolutionsAudax Management CompanyNANANAAug-22Infinity Consulting SolutionsKorn Ferry\$99NANAJul-22ServiceSource InternationalConcentrix Corporation\$1720.86xNMJul-22Onix Networking CorporationTailwind Capital GroupNANANA	Oct-22	Talentherder	<u> </u>	\$16	NA	NA
Sep-22ManTech International CorporationThe Carlyle Group\$4,3371.67x13.6xSep-22Patient Funding AlternativesLeonard Green & PartnersNANANASep-22DISA Global SolutionsAudax Management CompanyNANANAAug-22Infinity Consulting SolutionsKorn Ferry\$99NANAJul-22ServiceSource InternationalConcentrix Corporation\$1720.86xNMJul-22Onix Networking CorporationTailwind Capital GroupNANANA	Sep-22	Citrix Systems		\$16,655	5.18x	26.1x
Sep-22Patient Funding AlternativesLeonard Green & PartnersNANANASep-22DISA Global SolutionsAudax Management CompanyNANANAAug-22Infinity Consulting SolutionsKorn Ferry\$99NANAJul-22ServiceSource InternationalConcentrix Corporation\$1720.86xNMJul-22Onix Networking CorporationTailwind Capital GroupNANANA	Sep-22	Seneca Resources		NA	NA	NA
Sep-22 DISA Global Solutions Audax Management Company NA NA NA NA Aug-22 Infinity Consulting Solutions Korn Ferry \$99 NA NA Jul-22 ServiceSource International Concentrix Corporation \$172 0.86x NM Jul-22 Onix Networking Corporation Tailwind Capital Group NA NA NA NA	Sep-22	ManTech International Corporation	The Carlyle Group	\$4,337	1.67x	13.6x
Aug-22 Infinity Consulting Solutions Korn Ferry \$99 NA NA Jul-22 ServiceSource International Concentrix Corporation \$172 0.86x NM Jul-22 Onix Networking Corporation Tailwind Capital Group NA NA NA	Sep-22	Patient Funding Alternatives	Leonard Green & Partners	NA	NA	NA
Jul-22 ServiceSource International Concentrix Corporation \$172 0.86x NM Jul-22 Onix Networking Corporation Tailwind Capital Group NA NA NA	Sep-22	DISA Global Solutions	Audax Management Company	NA	NA	NA
Jul-22 Onix Networking Corporation Tailwind Capital Group NA NA NA NA	Aug-22	Infinity Consulting Solutions	Korn Ferry	\$99	NA	NA
	Jul-22	ServiceSource International	Concentrix Corporation	\$172	0.86x	NM
Jul-22 GlideFast Consulting ASGN \$352 NA NA	Jul-22	Onix Networking Corporation	Tailwind Capital Group	NA	NA	NA
	Jul-22	GlideFast Consulting	ASGN	\$352	NA	NA

 $Source: Capital IQ, Merger Market, Pitchbook, Wall Street research, press \, releases$



U.S. Professional Services Transaction History (cont.)

Closed Date	Target	Buyer	Enterprise Value (\$mm)	EV / LTM Revenue	EV / LTM EBITDA
Jun-22	Randori	International Business Machines	NA	NA	NA
Jun-22	Anaplan	Thoma Bravo	\$10,081	NM	NM
Jun-22	Advocate Networks	Accenture	NA	NA	NA
Jun-22	Leveraged Commentary and Data Business of S&P Global	Morningstar	\$650	11.61x	NA
May-22	Valerie Frederickson & Company	Arthur J. Gallagher & Co.	NA	NA	NA
May-22	VXI Global Solutions	Bain Capital	NA	NA	NA
May-22	Rizing	Wipro	\$575	2.97x	NA
May-22	Headway Workforce Solutions	Staffing 360 Solutions	\$14	NA	NA
May-22	Knowledge Strategies	Pluribus Technologies Corp.	\$2	NA	NA
May-22	Connetics Communications	AMN Healthcare Services	\$91	NA	NA
May-22	Bottomline Technologies	Thoma Bravo	\$2,616	5.42x	NM
May-22	IT Solutions Consulting	Nautic Partners	NA	NA	NA
May-22	Black Knight	Intercontinental Exchange	\$14,874	9.58x	18.2x
Apr-22	Volt Information Sciences	American CyberSystems	\$177	0.20x	6.9x
Apr-22	Segmint	Alkami Technology	\$136	NA	NA
Apr-22	Convergence Acceleration Solutions	Wipro	\$80	3.98x	NA
Apr-22	Verisk Financial	TransUnion	\$496	3.47x	12.1x
Apr-22	Source Advisors	BV Investment Partners	NA	NA	NA
Apr-22	Finxact	Fiserv	NA	NA	NA
Apr-22	Patina Solutions Group	Korn Ferry	\$43	NA	NA
Feb-22	IHS Markit	S&P Global	\$45,274	10.56x	28.4x
Feb-22	LAC Group	Renovus Capital Partners	\$32	NA	NA
Feb-22	Neudesic	International Business Machines	NA	NA	NA
Feb-22	Infutor Data Solutions	Verisk Analytics	\$250	NA	NA
Feb-22	Involta	The Carlyle Group	NA	NA	NA
Jan-22	Rar Partners	Huron Consulting Group	NA	NA	NA
Jan-22	Fuze	8x8	NA	NA	NA
Jan-22	True Digital Security	Cerberus Cyber Sentinel Corporation	\$171	NA	NA
Jan-22	Marks Paneth	CBIZ	\$157	NA	NA
Dec-21	Creative Systems and Consulting	ICF International	\$160	NA	NA
Dec-21	Sirius Computer Solutions	CDW	\$2,500	1.23x	10.4x
Dec-21	Neustar	TransUnion	\$3,100	NA	NA

Source: Capital IQ, Merger Market, Pitchbook, Wall Street research, press releases



U.S. Professional Services Transaction History (cont.)

Dec-21 ProQuest Clarivate \$5,324 6,08x 21,00x Nov-21 Inviter Partners Globant \$81 NA NA Nov-21 Integrated Design Automatic Data Processing NA NA NA Nov-21 ClearEdge Partners Accenture NA NA NA Nov-21 Clored William Accenture Spa NA NA Nov-21 Clored William Mastech Digital Spa NA NA Nov-21 Caracia Agalie Na NA NA Oct-21 Credallall Norwest Equity Partners; Eurazea NA NA NA Oct-21	Closed Date	Target	Buyer	Enterprise Value (\$mm)	EV / LTM Revenue	EV / LTM EBITDA
Nov-21 Integrated Design Automatic Data Processing NA NA NA Nov-21 Cleartdge Partners Accenture NA NA NA Nov-21 Mark J. Becker & Associates Arthur J. Gallagher & Co. NA NA NA Nov-22 Data Driven Safety Verisk Analytics \$94 NA NA Nov-21 Coleman Research Group VisasQ \$103 2.36k NM Nov-21 Karani Mastech Digital \$8 NA NA Nov-21 Karani Mastech Digital \$8 NA NA Nov-21 Kardal Agile Leeds Equity Partners; Eurazeo NA NA NA Oct-21 Cretelligent Norvest Equity Partners; NA NA NA Oct-21 Cretelligent Norvest Equity Partners; NA NA NA Oct-21 Trace3 American Securities Management NA NA NA Oct-21 Trace4 American Securities Management NA <	Dec-21	ProQuest	Clarivate	\$5,324	6.08x	21.0x
Nov-21 Clearfidge Partners Accenture NA NA NA Nov-21 Mark J. Becker & Associates Arthur J. Gallagher & Co. NA NA NA Nov-21 Data Driven Safety Verisk Analytics 594 NA NA Nov-21 Coleman Research Group VisasQ 5103 2.36x NM Nov-21 Karani Mastech Digital S8 NA NA Nov-21 Scaled Agile Leeds Equity Partners; Eurazeo NA NA NA Oct-21 Grotelligent Norwest Equity Partners NA NA NA Oct-21 Correctiligent Norwest Equity Partners NA NA NA Oct-21 Cioudera Clayton, Dubliler & Rice; KKR & Co. <	Nov-21	Navint Partners	Globant	\$81	NA	NA
Nov-21 Mark J. Becker & Associates Arthur J. Gallaigher & Co. NA NA NA Nov-21 Data Driven Safety Verisk Anabytics 594 NA NA Nov-21 Coleman Research Group VisasQ \$103 2.36x NM Nov-21 Karani Mastech Digital \$8 NA NA Nov-21 Scaled Agile Leeds Equity Partners; Eurazeo NA NA NA Oct-21 Medalila Thoma Bravo \$6,530 NM NA Oct-22 Coretelligent Norwest Equity Partners NA NA NA Oct-21 Coretelligent Norwest Equity Partners NA NA NA Oct-21 Coretelligent Norwest Equity Partners NA NA NA Oct-21 Correctiligent Norwest Equity Partners NA NA NA Oct-21 Correctine Orbemand Clearbac Capital Group \$5,211 6.28x 27.0x Oct-21 Correctine Orbemand Clayton, Dublier & Rice; KKR &	Nov-21	Integrated Design	Automatic Data Processing	NA	NA	NA
Nov21 Data Driven Safety Verisk Analytics 594 NA NA Nov21 Coleman Research Group VisiasQ \$103 2.36k NM Nov21 Karani Mastech Digital \$8 NA NA Nov21 Scaled Agile Leeds Equity Partners; Eurazeo NA NA NA Oct-21 Medallia Thoma Bravo \$6,530 NM NM Oct-21 Correctione OnDemand Clearlake Capital Group \$5,211 6.28k 27,0k Oct-21 Trace3 American Securities Management NA NA NA Oct-21 Frame.io Adobe \$1,236 NA NA Oct-21 Frame.io Adobe \$1,236 NA NA	Nov-21	ClearEdge Partners	Accenture	NA	NA	NA
Nov-21 Coleman Research Group VisaSQ \$103 2.36x NM Nov-21 Karani Mastech Digital \$8 NA NA Nov-21 Scaled Agile Leeds Equity Partners; Eurazeo NA NA NA Oct-21 Medalila Thoma Bravo \$6,530 NM NM Oct-22 Correctione OnDemand Clearlake Capital Group \$5,211 6,28x 27,0x Oct-21 Trace3 American Securities Management NA NA NA Oct-21 Cloudera Clayton, Dublier & Rice; KRR & Co. \$4,884 5,08x NA Oct-21 Frame-lo Adobe \$1,236 NA NA Oct-21 Pinnacle 21 Certara \$309 NA NA Oct-21 <td>Nov-21</td> <td>Mark J. Becker & Associates</td> <td>Arthur J. Gallagher & Co.</td> <td>NA</td> <td>NA</td> <td>NA</td>	Nov-21	Mark J. Becker & Associates	Arthur J. Gallagher & Co.	NA	NA	NA
Nov 21 Karani Mastech Digital 58 NA NA Nov 22 Scaled Agile Leeds Equity Partners, Eurazeo NA NA NA Oct 21 Medalilia Thoma Bravo 56,530 NM NM Oct 22 Coretelligent Norwest Equity Partners NA NA NA Oct 22 Correstone OnDemand Clearlide Capital Group 55,211 6.28% 27,0x Oct 21 Trace3 American Securities Management NA NA NA Oct 21 Cloudera Claryton, Dubilire & Rice; KKR & Co. 54,484 5.08x NA Oct 21 Frame.io Adobe 51,236 NA NA Oct 22 Competitive Computing Xerox Holdings NA NA NA Oct 21 Ettain Group ManpowerGroup \$925 NA 11,5x Oct 22 Ettain Group ManpowerGroup \$925 NA NA Oct 21 Financle 21 Certara \$309 NA NA<	Nov-21	Data Driven Safety	Verisk Analytics	\$94	NA	NA
Nov.21 Scaled Agile Leeds Equity Partners; Eurazeo NA NA NA Oct.21 Medallia Thoma Bravo \$6,530 NM NM Oct.21 Corretelligent Norwest Equity Partners NA NA NA Oct.21 Correstone OnDemand Clearlake Capital Group \$5,211 6.28x 27.0x Oct.21 Trace3 American Securities Management NA NA NA Oct.21 Cloudera Clayton, Dubilier & Rice; KKR & Co. \$4,484 5.08x NA Oct.21 Frame.lo Adobe \$1,236 NA NA Oct.21 Competitive Computing Xerox Holdings NA NA NA Oct.21 Ettain Group ManpowerGroup \$925 NA 11.5x Oct.21 Pinnacle 21 Certara \$309 NA NA Oct.21 Pinnacle 21 Certara \$1,044 NA NA Oct.21 Boomi TPG Capital; Francisco Partners Management \$4,000 <td< td=""><td>Nov-21</td><td>Coleman Research Group</td><td>VisasQ</td><td>\$103</td><td>2.36x</td><td>NM</td></td<>	Nov-21	Coleman Research Group	VisasQ	\$103	2.36x	NM
Oct-21 Medallia Thoma Bravo \$6,530 NM NM Oct-21 Coretelligent Norwest Equity Partners NA NA NA Oct-21 Cornerstone OnDemand Clearlake Capital Group \$5,211 6.28x 27.0x Oct-21 Trace3 American Securities Management NA NA NA Oct-21 Cloudera Clayton, Dubilier & Rice; KKR & Co. \$4,884 5.08x NA Oct-21 Frame.io Adobe \$1,236 NA NA Oct-21 Frame.io Adobe \$1,236 NA NA Oct-21 Competitive Computing Xerox Holdings NA NA NA Oct-21 Etain Group ManpowerGroup \$925 NA 11.5x Oct-21 Pinnacle 21 Certara \$309 NA NA Oct-21 Boomi TPG Capital; Francisco Partners Management \$4,000 NA NA Sep-21 Ella Randstad \$130 NA NA <	Nov-21	Karani	Mastech Digital	\$8	NA	NA
Oct-21 Coretelligent Norwest Equity Partners NA NA NA Oct-21 Cornerstone OnDemand Clearlake Capital Group \$5,211 6.28x 27.0x Oct-21 Trace3 American Securities Management NA NA NA Oct-21 Cloudera Clayton, Dubilier & Rice; KKR & Co. \$4,484 5.08x NA Oct-21 Frame.lo Adobe \$1,236 NA NA Oct-21 Competitive Computing Xerox Holdings NA NA NA Oct-21 Etain Group ManpowerGroup \$925 NA 11.5x Oct-21 Pinnacle 21 Certara \$309 NA NA Oct-21 Clarabridge SAP \$1,044 NA NA Oct-21 Boomi TPG Capital; Francisco Partners Management \$4,000 NA NA Sep-21 Cella Randstad \$130 NA NA Sep-21 Bridge Solutions Group Pivotree \$16 1.96x	Nov-21	Scaled Agile	Leeds Equity Partners; Eurazeo	NA	NA	NA
Oct-21 Cornerstone OnDemand Clearlake Capital Group \$5,211 6.28x 27.0x Oct-21 Trace3 American Securities Management NA NA NA Oct-21 Cloudera Clayton, Dubilier & Rice; KKR & Co. \$4,484 \$5.08x NA Oct-21 Frame.io Adobe \$1,236 NA NA Oct-21 Competitive Computing Xerox Holdings NA NA NA Oct-21 ettain Group ManpowerGroup \$925 NA 11.5x Oct-21 ettain Group ManpowerGroup \$925 NA 11.5x Oct-21 ettain Group ManpowerGroup \$925 NA 11.5x Oct-21 ettain Group SAP \$1,044 NA NA Oct-21 ella Randstad \$1,044 NA NA Sep-21 Cella Randstad \$130 NA NA Sep-21 Hilco Retail Consulting Accenture NA NA NA	Oct-21	Medallia	Thoma Bravo	\$6,530	NM	NM
Oct-21 Trace3 American Securities Management NA NA NA Oct-21 Cloudera Clayton, Dubiller & Rice; KKR & Co. \$4,484 5.08x NA Oct-21 Frame.io Adobe \$1,236 NA NA Oct-21 Competitive Computing Xerox Holdings NA NA NA Oct-21 ettain Group ManpowerGroup \$925 NA 11.5x Oct-21 Pinnacle 21 Certara \$309 NA NA Oct-21 Clarabridge SAP \$1,044 NA NA Oct-21 Boomi TPG Capital; Francisco Partners Management \$4,000 NA NA Sep-21 Cella Randstad \$130 NA NA Sep-21 Hilco Retail Consulting Accenture NA NA NA Sep-21 Bridge Solutions Group Pivotree \$16 1.96x NA Sep-21 Real Capital Analytics MSCI \$949 NA NA	Oct-21	Coretelligent	Norwest Equity Partners	NA	NA	NA
Oct-21 Cloudera Clayton, Dubilier & Rice; KKR & Co. \$4,884 5.08x NA Oct-21 Frame.io Adobe \$1,236 NA NA Oct-21 Competitive Computing Xerox Holdings NA NA NA Oct-21 ettain Group ManpowerGroup \$925 NA 11.5x Oct-21 Pinnacle 21 Certara \$309 NA NA Oct-21 Boomi TPG Capital; Francisco Partners Management \$4,000 NA NA Sep-21 Cella Randstad \$130 NA NA Sep-21 Hillco Retail Consulting Accenture NA NA NA Sep-21 Bridge Solutions Group Pivotree \$16 1.96x NA Sep-21 Real Capital Analytics MSCI \$949 NA NA Sep-21 Real Capital Analytics Accenture NA NA NA Sep-21 TRACEPOINT Booz Allen Hamilton \$200 NA NA	Oct-21	Cornerstone OnDemand	Clearlake Capital Group	\$5,211	6.28x	27.0x
Oct-21 Frame.io Adobe \$1,236 NA NA Oct-21 Competitive Computing Xerox Holdings NA NA NA Oct-21 ettain Group ManpowerGroup \$925 NA 11.5x Oct-21 Pinnacle 21 Certara \$309 NA NA Oct-21 Clarabridge SAP \$1,044 NA NA Oct-21 Boomi TPG Capital; Francisco Partners Management \$4,000 NA NA Sep-21 Cella Randstad \$130 NA NA Sep-21 Hilco Retail Consulting Accenture NA NA NA Sep-21 Bridge Solutions Group Pivotree \$16 1.96x NA Sep-21 Real Capital Analytics MSCI \$949 NA NA Sep-21 Real Capital Analytics Accenture NA NA NA Sep-21 RACEPOINT Booz Allen Hamilton \$200 NA NA Sep-21	Oct-21	Trace3	American Securities Management	NA	NA	NA
Oct-21Competitive ComputingXerox HoldingsNANANAOct-21ettain Group\$925NA11.5xOct-21Pinnacle 21Certara\$309NANAOct-21ClarabridgeSAP\$1,044NANAOct-21BoomiTPG Capital; Francisco Partners Management\$4,000NANASep-21CellaRandstad\$130NANASep-21Hilco Retail ConsultingAccentureNANANASep-21Bridge Solutions GroupPivotree\$161.96xNASep-21Corporate Finance GroupCVC Capital Partners; The Carlyle GroupNANANASep-21Beal Capital AnalyticsMSCI\$949NANASep-21Blue Horseshoe SolutionsAccentureNANANASep-21TRACEPOINTBooz Allen Hamilton\$200NANASep-21PRO UnlimitedEQT PartnersNANANAAug-21Oxford Global ResourcesH.I.G. Capital\$525NANAAug-21Hunter Technical ResourcesCognizant Technology SolutionsNANANAAug-21Interprise Resource PerformanceASGNNANANANA	Oct-21	Cloudera	Clayton, Dubilier & Rice; KKR & Co.	\$4,484	5.08x	NA
Oct-21 ettain Group ManpowerGroup \$925 NA 11.5x Oct-21 Pinnacle 21 Certara \$309 NA NA Oct-21 Clarabridge SAP \$1,044 NA NA Oct-21 Boomi TPG Capital; Francisco Partners Management \$4,000 NA NA Sep-21 Cella Randstad \$130 NA NA Sep-21 Hilco Retail Consulting Accenture NA NA NA Sep-21 Bridge Solutions Group Pivotree \$16 1.96x NA Sep-21 Corporate Finance Group CVC Capital Partners; The Carlyle Group NA NA NA Sep-21 Blue Horseshoe Solutions Accenture NA NA NA Sep-21 TRACEPOINT Booz Allen Hamilton \$200 NA NA Sep-21 PRO Unlimited EQT Partners NA NA NA Aug-21 Unford Global Resources Cognizant Technology Solutions NA NA	Oct-21	Frame.io	Adobe	\$1,236	NA	NA
Oct-21Pinnacle 21Certara\$309NANAOct-21ClarabridgeSAP\$1,044NANAOct-21BoomiTPG Capital; Francisco Partners Management\$4,000NANASep-21CellaRandstad\$130NANASep-21Hilco Retail ConsultingAccentureNANANASep-21Bridge Solutions GroupPivotree\$161.96xNASep-21Corporate Finance GroupCVC Capital Partners; The Carlyle GroupNANANASep-21Real Capital AnalyticsMSCI\$949NANASep-21Blue Horseshoe SolutionsAccentureNANANASep-21TRACEPOINTBooz Allen Hamilton\$200NANASep-21PRO UnlimitedEQT PartnersNANANAAug-21Oxford Global ResourcesH.I.G. Capital\$525NANAAug-21Hunter Technical ResourcesCognizant Technology SolutionsNANANAAug-21Enterprise Resource PerformanceASGNNANANA	Oct-21	Competitive Computing	Xerox Holdings	NA	NA	NA
Oct-21ClarabridgeSAP\$1,044NANAOct-21BoomiTPG Capital; Francisco Partners Management\$4,000NANASep-21CellaRandstad\$130NANASep-21Hilco Retail ConsultingAccentureNANANASep-21Bridge Solutions GroupPivotree\$161.96xNASep-21Corporate Finance GroupCVC Capital Partners; The Carlyle GroupNANANASep-21Real Capital AnalyticsMSCI\$949NANASep-21Blue Horseshoe SolutionsAccentureNANANASep-21TRACEPOINTBooz Allen Hamilton\$200NANASep-21PRO UnlimitedEQT PartnersNANANAAug-21Oxford Global ResourcesH.I.G. Capital\$525NANAAug-21Hunter Technical ResourcesCognizant Technology SolutionsNANANAAug-21Enterprise Resource PerformanceASGNNANANA	Oct-21	ettain Group	ManpowerGroup	\$925	NA	11.5x
Oct-21BoomiTPG Capital; Francisco Partners Management\$4,000NANASep-21CellaRandstad\$130NANASep-21Hilco Retail ConsultingAccentureNANANASep-21Bridge Solutions GroupPivotree\$161.96xNASep-21Corporate Finance GroupCVC Capital Partners; The Carlyle GroupNANANASep-21Real Capital AnalyticsMSCI\$949NANASep-21Blue Horseshoe SolutionsAccentureNANANASep-21TRACEPOINTBooz Allen Hamilton\$200NANASep-21PRO UnlimitedEQT PartnersNANANAAug-21Oxford Global ResourcesH.I.G. Capital\$525NANAAug-21Hunter Technical ResourcesCognizant Technology SolutionsNANANAAug-21Enterprise Resource PerformanceASGNNANANANA	Oct-21	Pinnacle 21	Certara	\$309	NA	NA
Sep-21CellaRandstad\$130NANASep-21Hilco Retail ConsultingAccentureNANANASep-21Bridge Solutions GroupPivotree\$161.96xNASep-21Corporate Finance GroupCVC Capital Partners; The Carlyle GroupNANANASep-21Real Capital AnalyticsMSCI\$949NANASep-21Blue Horseshoe SolutionsAccentureNANANASep-21TRACEPOINTBooz Allen Hamilton\$200NANASep-21PRO UnlimitedEQT PartnersNANANAAug-21Oxford Global ResourcesH.I.G. Capital\$525NANAAug-21Hunter Technical ResourcesCognizant Technology SolutionsNANANAAug-21Enterprise Resource PerformanceASGNNANANANA	Oct-21	Clarabridge	SAP	\$1,044	NA	NA
Sep-21Hillco Retail ConsultingAccentureNANANASep-21Bridge Solutions GroupPivotree\$161.96xNASep-21Corporate Finance GroupCVC Capital Partners; The Carlyle GroupNANANASep-21Real Capital AnalyticsMSCI\$949NANASep-21Blue Horseshoe SolutionsAccentureNANANASep-21TRACEPOINTBooz Allen Hamilton\$200NANASep-21PRO UnlimitedEQT PartnersNANANAAug-21Oxford Global ResourcesH.I.G. Capital\$525NANAAug-21Hunter Technical ResourcesCognizant Technology SolutionsNANANAAug-21Enterprise Resource PerformanceASGNNANANA	Oct-21	Boomi	TPG Capital; Francisco Partners Management	\$4,000	NA	NA
Sep-21Bridge Solutions GroupPivotree\$161.96xNASep-21Corporate Finance GroupCVC Capital Partners; The Carlyle GroupNANANASep-21Real Capital AnalyticsMSCI\$949NANASep-21Blue Horseshoe SolutionsAccentureNANANASep-21TRACEPOINTBooz Allen Hamilton\$200NANASep-21PRO UnlimitedEQT PartnersNANANAAug-21Oxford Global ResourcesH.I.G. Capital\$525NANAAug-21Hunter Technical ResourcesCognizant Technology SolutionsNANANAAug-21Enterprise Resource PerformanceASGNNANANANA	Sep-21	Cella	Randstad	\$130	NA	NA
Sep-21Corporate Finance GroupCVC Capital Partners; The Carlyle GroupNANANASep-21Real Capital AnalyticsMSCI\$949NANASep-21Blue Horseshoe SolutionsAccentureNANANASep-21TRACEPOINTBooz Allen Hamilton\$200NANASep-21PRO UnlimitedEQT PartnersNANANAAug-21Oxford Global ResourcesH.I.G. Capital\$525NANAAug-21Hunter Technical ResourcesCognizant Technology SolutionsNANANAAug-21Enterprise Resource PerformanceASGNNANANANA	Sep-21	Hilco Retail Consulting	Accenture	NA	NA	NA
Sep-21Real Capital AnalyticsMSCI\$949NANASep-21Blue Horseshoe SolutionsAccentureNANANASep-21TRACEPOINTBooz Allen Hamilton\$200NANASep-21PRO UnlimitedEQT PartnersNANANAAug-21Oxford Global ResourcesH.I.G. Capital\$525NANAAug-21Hunter Technical ResourcesCognizant Technology SolutionsNANANAAug-21Enterprise Resource PerformanceASGNNANANA	Sep-21	Bridge Solutions Group	Pivotree	\$16	1.96x	NA
Sep-21Blue Horseshoe SolutionsAccentureNANANASep-21TRACEPOINTBooz Allen Hamilton\$200NANASep-21PRO UnlimitedEQT PartnersNANANAAug-21Oxford Global ResourcesH.I.G. Capital\$525NANAAug-21Hunter Technical ResourcesCognizant Technology SolutionsNANANAAug-21Enterprise Resource PerformanceASGNNANANA	Sep-21	Corporate Finance Group	CVC Capital Partners; The Carlyle Group	NA	NA	NA
Sep-21TRACEPOINTBooz Allen Hamilton\$200NANASep-21PRO UnlimitedEQT PartnersNANANAAug-21Oxford Global ResourcesH.I.G. Capital\$525NANAAug-21Hunter Technical ResourcesCognizant Technology SolutionsNANANAAug-21Enterprise Resource PerformanceASGNNANANA	Sep-21	Real Capital Analytics	MSCI	\$949	NA	NA
Sep-21PRO UnlimitedEQT PartnersNANANAAug-21Oxford Global ResourcesH.I.G. Capital\$525NANAAug-21Hunter Technical ResourcesCognizant Technology SolutionsNANANAAug-21Enterprise Resource PerformanceASGNNANANA	Sep-21	Blue Horseshoe Solutions	Accenture	NA	NA	NA
Aug-21 Oxford Global Resources H.I.G. Capital \$525 NA NA Aug-21 Hunter Technical Resources Cognizant Technology Solutions NA NA NA Aug-21 Enterprise Resource Performance ASGN NA NA NA NA	Sep-21	TRACEPOINT	Booz Allen Hamilton	\$200	NA	NA
Aug-21 Hunter Technical Resources Cognizant Technology Solutions NA NA NA Aug-21 Enterprise Resource Performance ASGN NA NA NA NA	Sep-21	PRO Unlimited	EQT Partners	NA	NA	NA
Aug-21 Enterprise Resource Performance ASGN NA NA NA NA	Aug-21	Oxford Global Resources	H.I.G. Capital	\$525	NA	NA
	Aug-21	Hunter Technical Resources	Cognizant Technology Solutions	NA	NA	NA
Jul-21 LeapPoint Renovus Capital Partners NA NA NA	Aug-21	Enterprise Resource Performance	ASGN	NA	NA	NA
	Jul-21	LeapPoint	Renovus Capital Partners	NA	NA	NA

 $Source: Capital \, IQ, \, Merger \, Market, Pitchbook, Wall \, Street \, research, press \, releases$



U.S. Professional Services Transaction History (cont.)

Closed Date	Target	Buyer	Enterprise Value (\$mm)	EV / LTM Revenue	EV / LTM EBITDA
Jul-21	Workforce Insight	Accenture	NA	NA	NA
Jul-21	EmployBridge Holding Company	Apollo Global Management	NA	NA	NA
Jul-21	Halfaker And Associates	Science Applications International	\$214	1.29x	NA
Jul-21	CS Technology	Accenture	NA	NA	NA
Jul-21	BTU Analytics	FactSet Research Systems	NA	NA	NA
Jun-21	Integreon	EagleTree Capital	NA	NA	NA
Jun-21	Ensono	KKR & Co.	NA	NA	NA
Jun-21	Cabot Investment Technology	FactSet Research Systems	NA	NA	NA
May-21	Lionpoint Holdings	Alpha Financial Markets Consulting	\$90	2.99x	13.0x
May-21	Vanguard Software	Wolters Kluwer	\$110	NM	NA
May-21	Alvaria	ABRY Partners; Vector Capital	\$1,000	NA	NA
May-21	Kaneko & Krammer	Arthur J. Gallagher & Co.	NA	NA	NA
Apr-21	Norton Jackson & Company	PennSpring Capital	NA	NA	NA
Apr-21	Softworld	Kelly Services	NA	NA	NA
Apr-21	Business Talent Group	Heidrick & Struggles International	\$63	NA	NA
Mar-21	Cortera	Moody's	\$139	NA	NA
Mar-21	Abacus Data Systems	Thomas H. Lee Partners	NA	NA	NA
Feb-21	HR Analytical Services	DCI Consulting Group	NA	NA	NA
Feb-21	Accudata Systems	Converge Technology Solutions	\$19	0.26x	NA
Feb-21	DirectPath	CNO Financial Group	\$47	NA	NA
Feb-21	INT Technologies	ManpowerGroup	NA	NA	NA
Feb-21	Future State	Accenture	NA	NA	NA
Feb-21	Magenic Technologies	Cognizant Technology Solutions	\$232	NA	NA
Jan-21	RLJ Talent Consulting	Recruiter.com Group	\$2	NA	NA
Dec-20	Vicom Computer Services	Converge Technology Solutions	\$25	0.25x	4.9x
Sep-20	Stockell Consulting	Magic Software Enterprises	\$8	NA	NA
		Mean	\$2,386	4.11x	15.1x
		Median	\$195	3.23x	13.2x



20+ Years Advising Leading Professional Services **Companies**

KPMG

ONESOURCE Operational Transfer Pricing, Documenter, and **Property Tax** Software

wholly owned assets of

THOMSON REUTERS have been acquired by

Ryan)

KPMG

Creative Solutions Software Corp, Inc. (d.b.a myPay Solutions)

wholly owned asset of

THOMSON REUTERS has been acquired by

KPMG

Checkpoint **Learning and West** LegalEdcenter

wholly owned assets of

THOMSON REUTERS have been acquired by **CeriFi** a portfolio

company of **LEEDS EQUITY**

KPMG

Compliance Learning

wholly owned asset of

THOMSON REUTERS* has been acquired by

LRN

a portfolio company of

LEEDS EQUITY

KPMG



has been acquired by



KPMG



has acquired



KPMG

has been acquired by

TENEX CAPITAL MANAGEMENT

KPMG



has been acquired by



KPMG



has been acquired by

CISION

KPMG



has been acquired by



KPMG



has been acquired by



KPMG



has been advised on acquisition strategy and buy side A&M services

KPMG

has been acquired by



KPMG

Hitachi Consulting

has acquired



KPMG

ForwardThink Group Inc.

has been acquired by



KPMG

Hitachi Consulting

has acquired



KPMG

SITEWORX.

has been acquired by



KPMG



has been acquired by







KPMG Corporate Finance - Business Services M&A

KPMG Corporate Finance's Global Business Services Team

Stephen W. Guy **Managing Director** Baltimore, MD C: 443.946.9789 E: sguy@kpmg.com W. Christopher Weber Director Baltimore, MD C: 443.946.9593 E: wchristopherweber@kpmg.com David W. Lazarek Vice President Baltimore, MD C: 443.986.2316 E: dlazarek@kpmg.com Marvin A. Althaus Senior Associate Chicago, IL C: 312.882.9941 E: marvinalthaus@kpmg.com

Parker C. Knott Associate Baltimore, MD C: 202.913.2190 E: pknott@KPMG.com



Global Coverage. Industry Knowledge. Middle-Market Focus

Riverside.

has been acquired by

TENEX

The Corporate Finance practices of KPMG International's network of independent member firms (KPMG) have been ranked collectively as the number one global mid-market advisor based on total deal volume for the past 20 years, according to Refinitiv. KPMG Corporate Finance provides a broad range of investment banking and advisory services to its domestic and international clients. Our professionals have the experience and depth of knowledge to advise clients on global mergers and acquisitions, sales and divestitures, buyouts, financings, debt restructurings, equity recapitalizations, infrastructure project finance, capital advisory, portfolio solutions, fairness opinions, and other advisory needs.

facilities management

business to

Brookfield >

American Blaw-Knox

business to

transaction advisory

services to UTI's senior

management and Board

of Directors



INCLINE

investment from

PARTNERS

PAINE SCHWARTZ



Some or all of the services described herein may not be permissible for KPMG audit clients and their affiliates or related entities.



The information contained in this newsletter is of a general nature and is not intended to address the circumstances of any particular individual or entity including their investment objectives or financial needs. In preparing this newsletter, we have relied upon and assumed, without independent verification, the accuracy and completeness of all information available from public sources. Although we endeavor to provide accurate and timely information, there can be no guarantee that such information is accurate as of the date it is received or that it will continue to be accurate in the future. No one should act or rely on the information in this newsletter without appropriate professional advice after a thorough examination of the particular situation. The information contained in this newsletter does not constitute a recommendation, offer, or solicitation to buy, sell or hold any security of any issuer. Past performance does not guarantee future results.

The KPMG name and logo are trademarks used under license by the independent member firms of the KPMG global organization.

©2023 KPMG Corporate Finance LLC, a Delaware limited liability company. Member FINRA/SIPC. KPMG Corporate Finance LLC is a subsidiary of KPMG LLP, a Delaware limited liability partnership and a member firm of the KPMG global organization of independent member firms affiliated with KPMG International Limited, a private English company limited by guarantee. KPMG Corporate Finance LLC is not engaged in the practice of public accountancy. All rights reserved. DASD-2022-8251